
ADOPTED BUDGET



Experience The Rewards!

FISCAL YEAR 2017

January 1, 2017 – December 31, 2017

NILES PARK DISTRICT

PROPOSED 2017 ANNUAL BUDGET

PARK DISTRICT OFFICIALS

PRESIDENT
Dennis O'Donovan

COMMISSIONERS

Pat Byrne Ray Czarnik

Julie Genualdi Chris Zalinski

DEPARTMENT HEADS

Tom Elenz Executive Director

Scot Neukirch Finance Director

Joann Raschillo Executive Assistant

James Majewski Superintendent of Park Services

Marty Stankowicz Ice Rink Manager

Laura Newton Tam Tennis Manager

Peter Dubs Golf Course Manager

Paul Nielsen Athletic Administrator

Robin Brey Program Supervisor



NILES PARK DISTRICT NIJES PARK DISTRICT NIJES



FISCAL YEAR 2017

TABLE OF CONTENTS

MISSION STATEMENT	1
FUND SUMMARY	3
Fund Balance Analysis	5
Summary of Revenues	7
	9
Summary of Expenses	
FY 17 Summary of Major Capital ProjectsFY 16 Summary of Major Capital Projects	
F1 10 Summary of Major Capital F10jects	13
BUDGET BY FUND	
General Fund	15
General Fund Revenues	17
General Fund Expenses	18
Administration Department	
MIS Department	
Finance Department	
Park Services	
Recreation Fund	
Recreation Fund Revenues	
Recreation Fund Expenses	32
Park Services Department	33
Recreation Department	
Athletic Department	
Tennis Department	
Pioneer Park	
Ice Rink Fund	45
Ice Rink Fund Revenues	48
Ice Rink Fund Expenses	50
Administration Department	51
Skating Department	54
Hockey Department	. 55
Swimming Pool Fund	57
Swimming Pool Fund Revenues	60
Swimming Pool Fund Expenses	
Administration Department	61
Park Services Department	
Golf Fund	65
Golf Fund Revenues	68
Golf Fund Expenses	
Administration Department	69
Park Services Department	
Debt Service Fund	
Debt Service Fund Revenues	75
Debt Service Fund Expenses	75
Capital Projects Fund	73 77
	77 79
Capital Projects Fund Revenues	79 79
Capital Projects Fund Expenses	79

Other	Funds	81
	IMRF Fund	82
	IMRF Fund Revenues	83
	IMRF Fund Expenses	83
	FICA Fund	84
	FICA Fund Revenues	85
	FICA Fund Expenses	85
	General Liability Fund	86
	General Liability Fund Revenues	87
	General Liability Fund Expenses	87
	Audit Fund	88
	Audit Fund Revenues	89
	Audit Fund Expenses	89
	Paving and Lighting Fund	90
	Paving and Lighting Fund Revenues	91
	Paving and Lighting Fund Expenses	91
	Police Protection Fund	92
	Police Protection Fund Revenues	93
	Police Protection Fund Expenses	93
	Handicapped Fund	94
	Handicapped Fund Revenues	95
	Handicanned Fund Expenses	95



Niles Park District Mission Statement

As an independent municipal agency, the Niles Park District serves to enhance the life of our residents by:

- Working in unison to fulfill the goals established to meet their leisure opportunities;
- Seeking input and group involvement from our community on a regular basis;
- Implementing innovative business-like policies;
- And in all matters, whether it be the facilities we maintain, the services we provide, the people we hire, or the way we conduct ourselves, to make certain that quality is the nucleus around which everything revolves.



Experience The Rewards!

FUND SUMMARIES



Niles Park District Fund Balance Analysis Fy 2017 Budget



	Fund	Operating	ıting	Change	Fund	Fund	Operating	ating	Change	Fund	Fund
pun ₋	* Balance	2016 Projection	jection	in Fund	Balance	* Balance	2017 Budget	dget	in Fund	Balance	* Balance
No. Fund	1/1/2016	Revenues	Expenses	Balance	Transfer	12/31/2016	Revenues	Expenses	Balance	Transfer	12/31/2017
1 General	2,020,850	1,509,130	1,959,568	(450,438)	450,438	2,020,850	1,516,300	2,338,506	(822,206)	822,206	2,020,850
2 Recreation	5,898,491	3,846,221	2,799,579	1,046,642	(576,894)	6,368,239	3,803,352	2,962,144	841,208	(961,590)	6,247,857
3 Ice Rink	7,896,386	1,160,079	838,536	321,543	0	8,217,929	1,195,264	922,836	272,428	(272,428)	8,217,929
4 Swimming Pool	1,730,845	376,078	380,846	(4,768)	0	1,726,077	375,000	374,760	240	0	1,726,317
5 Golf Fund	5,253,073	769,259	796,780	(27,521)	0	5,225,552	828,924	1,307,403	(478,479)	0	4,747,073
6 IMRF Fund	98,926	250,000	240,000	10,000	0	108,926	250,000	250,000	0	0	108,926
7 FICA Fund	326,138	250,000	228,805	21,195	0	347,333	250,000	250,000	0	0	347,333
8 General Liability	552,249	170,000	162,000	8,000	0	560,249	170,000	170,000	0	0	560,249
9 Audit	22,015	25,000	22,500	2,500	(2,500)	22,015	25,000	23,000	2,000	(2,000)	22,015
10 Debt Service	293,927	1,957,244	2,290,533	(333,289)	333,289	293,927	2,065,690	2,689,502	(623,812)	623,812	293,927
11 Paving and Lighting	191,216	20,000	96,500	(46,500)	0	144,716	50,000	90,000	(40,000)	0	104,716
12 Police Protection	177,310	75,000	62,921	12,079	0	189,389	75,000	84,433	(9,433)	0	179,956
13 Handicapped	476,601	401,121	196,788	204,333	(204,333)	476,601	400,000	190,000	210,000	(210,000)	476,601
14 Capital Projects	2,944,261	9,406,274	662,742	8,743,532	0	11,687,793	0	9,000,000	(000,000,6)	0	2,687,793
Total All Funds 27,882,288	27,882,288	20,245,406 10,738,098	10,738,098	9,507,308	0	37,389,596	11,004,530	20,652,584	(9,648,054)	0	27,741,542

^{*} Part of the fund balance amount in some funds may be reserved or not available.



Niles Park District Summary of Revenues Fy 2017 Budget



Fund		2017	2016	2015	Compare 2	Compare 2017 Budget	Compare 2016 Projection	6 Projection
Š Š	Fund	Budget	Projected	Actual	to 2016 Projection	rojection	to 2015 Actual	Actual
_	General	1,516,300	1,509,130	\$1,624,966	7,170	0.5%	(115,836)	-7.1%
8	Recreation	3,803,352	3,846,221	\$3,752,907	(42,869)	-1.1%	93,314	2.5%
က	Ice Rink	1,195,264	1,160,079	\$1,170,676	35,185	3.0%	(10,597)	%6:0-
4	Swimming Pool	375,000	376,078	316,500	(1,078)	-0.3%	59,578	18.8%
2	Golf Fund	828,924	769,259	788,769	59,665	7.8%	(19,510)	-2.5%
9	IMRF Fund	250,000	250,000	254,920	0	%0.0	(4,920)	-1.9%
_	FICA Fund	250,000	250,000	255,664	0	%0.0	(5,664)	-2.2%
∞	General Liability	170,000	170,000	173,920	0	%0.0	(3,920)	-2.3%
6	Audit	25,000	25,000	25,509	0	%0.0	(203)	-2.0%
10	Debt Service	2,065,690	1,957,244	2,044,610	108,446	2.5%	(87,366)	-4.3%
Ξ	Paving and Lighting	20,000	50,000	243,195	0	%0.0	(193, 195)	-79.4%
12	Police Protection	75,000	75,000	76,487	0	%0.0	(1,487)	-1.9%
13	Handicapped	400,000	401,121	372,733	(1,121)	-0.3%	28,388	%9'.
1	Capital Projects	0	7	12,008	(7)	-100.0%	(12,001)	%6.66-
	Total All Funds 11,004,530		10,839,139 11,112,864	11,112,864	165,391	1.5%	(273,725)	-2.5%

Note: Bond proceeds have been removed from the Capital Projects Fund for this comparison Contributed capital has been removed from the Ice Rink Fund for this comparison Transfers between funds have been removed



Niles Park District Summary of Expenses Fy 2017 Budget



Fund		2017	2016	2015	Compare 2017 Budget	17 Budget	Compare 20	Compare 2016 Projection
No.	Fund	Budget	Projected	Actual	to 2016 Pr	Projection	to 2015 Actual	Actual
-	General	2,338,506	1,959,568	2,002,792	378,938	19.3%	(43,224)	-2.2%
Ø	Recreation	2,962,144	2,799,579	2,691,805	162,565	5.8%	107,774	4.0%
က	Ice Rink	922,836	838,536	879,653	84,300	10.1%	(41,117)	-4.7%
4	Swimming Pool	374,760	380,846	353,306	(980'9)	-1.6%	27,540	7.8%
2	Golf Fund	1,307,403	796,780	755,342	510,623	64.1%	41,438	5.5%
9	IMRF Fund	250,000	240,000	247,255	10,000	4.2%	(7,255)	-2.9%
7	FICA Fund	250,000	228,805	241,678	21,195	9.3%	(12,873)	-5.3%
∞	General Liabillity	170,000	162,000	170,386	8,000	4.9%	(8,386)	-4.9%
တ	Audit	23,000	22,500	22,400	200	2.2%	100	0.4%
10	Debt Service	2,689,502	2,290,533	2,527,361	398,969	17.4%	(236,828)	-9.4%
Ξ	Paving and Lighting	90,000	96,500	221,318	(0.200)	-6.7%	(124,818)	-56.4%
12	Police Protection	84,433	62,921	63,022	21,512	34.2%	(101)	-0.2%
13	Handicapped	190,000	196,788	197,090	(6,788)	-3.4%	(302)	-0.2%
	Total All Funds less Cap				1	i L		
	Proj	11,652,584	10,075,356	10,3/3,408	1,5//,228	15./%	(298,052)	-2.9%
4	Capital Projects	9,000,000	662,742	1,094,782	8,337,258	1258.0%	(432,040)	-39.5%
	Grand Total	20,652,584	10,738,098	11,468,190	9,914,486	92.3%	(730,092)	-6.4%

Note: Transfers between funds have been removed

Niles Park District Summary of Major Capital Projects Fy 2017 Budget

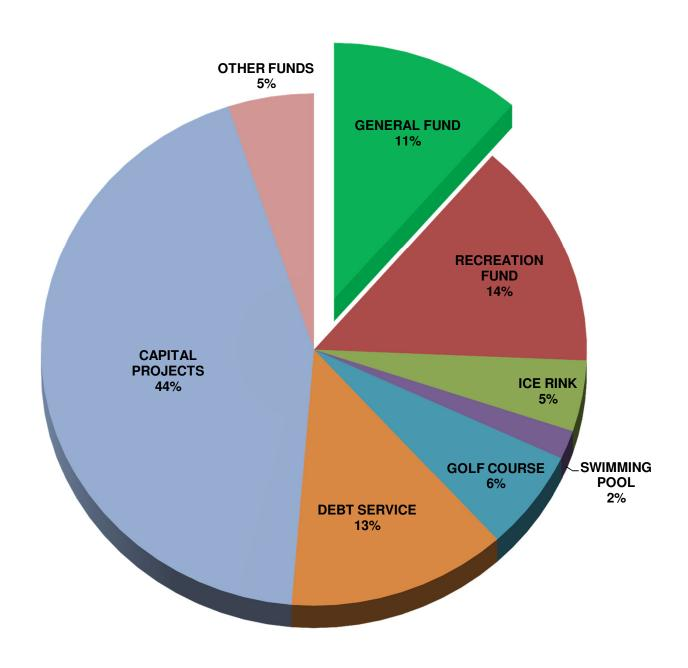
1 General 40 500056 Howard Leisure study Fence repair to ball fields \$1 irrigation upgrades to flowerbeds \$1 irrigation at oasis front beds \$1 irrigation at oak park concert area \$2 \$2 Recreation 40 500056 Oak Park Ball Field regrade and sod pioneer outfield \$2 courtland playground \$7 Refinish Grennan gym floor \$2 New Matt Room Howard Leisure Center Drinking Fountain \$2 \$2 \$3 Ice Rink 40 500057 Lift station pump rebuild \$3 Rope and netting \$3 Waterslide repair \$3 Misc. repairs \$3 \$3 Ice Rink 40 500057 Compressor maint. Contract \$3 Emg. Ref. Repairs \$3 Ref. Rep	Fund	Fund Name	Dept	Account	Description	2017 Projects
Fence repair to ball fields irrigation upgrades to flowerbeds irrigation at oasis front beds irrigation at oak park concert area \$5 2 Recreation 40 500056 Oak Park Ball Field regrade and sod pioneer outfield \$5 2 Recreation 40 500056 Oak Park Ball Field regrade and sod pioneer outfield \$5 2 Recreation 40 500056 Oak Park Ball Field regrade and sod pioneer outfield \$5 3 Refinish Grennan gym floor \$5 3 Refinish Grennan gym floor \$5 4 Pool 40 500057 Lift station pump rebuild \$5 8 Rope and netting \$5 4 Pool 40 500057 Compressor maint. Contract \$5 5 Golf 40 500057 Compressor maint. Contract \$5 6 Golf 40 500056 Course improvements \$5 14 Capital Projects 0 500067 New Caldwell facility \$9,000						\$25,000
irrigation upgrades to flowerbeds irrigation at oasis front beds irrigation at oasis front beds irrigation at oak park concert area 2 Recreation 40 500056 Oak Park Ball Field regrade and sod pioneer outfield sequence outfield sequence outfield regrade and sod pioneer outfield sequence outfield sequence outfield regrade and sod pioneer outfield sequence outfield sequence outfield sequence outfield sequence outfield regrade and sod pioneer outfield sequence o		0.01.01.01.			•	\$10,000
Irrigation at oasis front beds Fingation at oasis front beds Irrigation at oak park concert area Fingation at oak						\$10,000
irrigation at oak park concert area \$ \$5 \$2 Recreation 40 500056 Oak Park Ball Field \$10 regrade and sod pioneer outfield \$50 courtland playground \$7 Refinish Grennan gym floor \$8 New Matt Room \$8 New M						\$10,000
\$5 2 Recreation 40 500056 Oak Park Ball Field regrade and sod pioneer outfield \$9						\$4,000
regrade and sod pioneer outfield courtland playground \$7 Refinish Grennan gym floor \$8 Refinish Grennan gym floor \$8 New Matt Room \$9 Howard Leisure Center Drinking Fountain \$28 4 Pool 40 500057 Lift station pump rebuild \$9 Rope and netting \$9 Waterslide repair \$9 Misc. repairs \$9 \$22 3 Ice Rink 40 500057 Compressor maint. Contract \$9 Emg. Ref. Repairs \$9 Misc. Outside Contractor \$9 Building repairs \$9 \$20 5 Golf 40 500056 Course improvements \$50 14 Capital Projects 0 500067 New Caldwell facility \$9,000						\$59,000
Courtland playground S7 Refinish Grennan gym floor S8 New Matt Room S9 New Caldwell facility S9 New Caldwel	2	Recreation	40	500056	Oak Park Ball Field	\$100,000
Refinish Grennan gym floor Section New Matt Room Section Howard Leisure Center Drinking Fountain Section					regrade and sod pioneer outfield	\$97,500
New Matt Room					courtland playground	\$75,000
Howard Leisure Center Drinking Fountain \$28					Refinish Grennan gym floor	\$5,000
\$28 4 Pool 40 500057 Lift station pump rebuild Rope and netting Waterslide repair Misc. repairs \$22 3 Ice Rink 40 500057 Compressor maint. Contract Emg. Ref. Repairs Misc. Outside Contractor Building repairs \$3 \$4 500057 Compressor maint. Contract Emg. Ref. Repairs Misc. Outside Contractor Statistical Projects \$4 \$5 \$6 \$6 \$7 \$6 \$7 \$8 \$8 \$8 \$8 \$9 \$9 \$9 \$9 \$9 \$9					New Matt Room	\$2,500
4 Pool 40 500057 Lift station pump rebuild Rope and netting Waterslide repair Station Pump rebuild Rope and netting Waterslide repair Station Pump rebuild Rope and netting State Rope and netting Waterslide repair State Rope and netting State Rope and netting State Rope and netting Waterslide repair State Rope and netting State Rope and netting Waterslide repair State Rope and netting Sta					Howard Leisure Center Drinking Fountain	\$2,500
Rope and netting Waterslide repair Misc. repairs \$22 3						\$282,500
Waterslide repair \$ Misc. repairs \$ \$2° \$ 3 Ice Rink 40 500057 Compressor maint. Contract Emg. Ref. Repairs \$ Misc. Outside Contractor \$ Building repairs \$ \$20 5 Golf 40 500056 Course improvements \$ 14 Capital Projects 0 500067 New Caldwell facility \$9,00	4	Pool	40	500057	Lift station pump rebuild	\$8,000
Misc. repairs \$ \$22 3 Ice Rink 40 500057 Compressor maint. Contract \$6 Emg. Ref. Repairs \$1 Misc. Outside Contractor \$6 Building repairs \$1 \$20 \$1 \$20 \$20 \$3 \$3 \$4 \$5 \$6 \$4 \$5 \$6 \$6 \$6 \$6 \$5 \$6 \$6 \$6 \$6 \$5 \$6 \$6 \$6 \$5 \$6 \$6 \$6 \$6 \$6 \$6 \$7 \$6 \$6 \$7 \$6 \$6 \$8 \$6 \$6 \$9 \$0 \$1 \$6 \$6 \$1 \$6 \$6 \$1 \$6 \$2 \$6 \$3 \$6 \$4 \$6 \$6 \$5 \$6 \$5 \$6 \$6 \$6 \$6 \$6 \$6 \$6 \$6					Rope and netting	\$6,000
3 Ice Rink 40 500057 Compressor maint. Contract Emg. Ref. Repairs Misc. Outside Contractor Building repairs 5 Golf 40 500056 Course improvements \$20 \$20 \$40 \$50 \$50 \$60 \$60 \$60 \$60 \$60 \$6					Waterslide repair	\$4,000
3 Ice Rink 40 500057 Compressor maint. Contract Emg. Ref. Repairs Misc. Outside Contractor Building repairs 5 Golf 40 500056 Course improvements \$500057 14 Capital Projects 0 500067 New Caldwell facility \$9,000					Misc. repairs	\$3,000
Emg. Ref. Repairs Misc. Outside Contractor Building repairs \$20 5 Golf 40 500056 Course improvements \$50 14 Capital Projects 0 500067 New Caldwell facility \$9,00						\$21,000
Misc. Outside Contractor Building repairs 5 Golf 40 500056 Course improvements 14 Capital Projects 0 500067 New Caldwell facility \$9,00	3	Ice Rink	40	500057	Compressor maint. Contract	\$6,900
Building repairs \$3 \$20 5 Golf 40 500056 Course improvements \$50 14 Capital Projects 0 500067 New Caldwell facility \$9,00						\$5,500
\$20 5 Golf 40 500056 Course improvements \$50 14 Capital Projects 0 500067 New Caldwell facility \$9,00						\$4,300
5 Golf 40 500056 Course improvements \$50 14 Capital Projects 0 500067 New Caldwell facility \$9,00					Building repairs	\$3,300
14 Capital Projects 0 500067 New Caldwell facility \$9,00						\$20,000
	5	Golf	40	500056	Course improvements	\$500,000
	14	Capital Projects	0	500067	New Caldwell facility	\$9,000,000
\$9.88					_	\$9,882,500

Niles Park District Summary of Major Capital Projects 2016

Fund	Projects	
General	Clubhouse canopy	
Recreation	Tam lighting upgrade New Howard playground Oak Park path and outdoor fitness equipment	
Pool	Land expansion Painting	
Golf	Golf museum at driving range	
Capital Projects	New facility construction commenced	

GENERAL FUND EXPENSES

\$2,338,506



FY 2017 Budget



GENERAL FUND (01)

	2017	20	16	2015
	Budget	Budget	Projected	Actual
Revenues	\$1,516,300	\$1,588,404	\$1,509,130	\$1,624,966
Expenses	\$2,338,506	\$2,091,408	\$1,959,568	\$2,002,792
Revenues Less Expenses:	(\$822,206)	(\$503,004)	(\$450,438)	(\$377,826)
Transfers (to)/from other Funds:	\$822,206	\$503,004	\$450,438	\$509,500
Opening Fund Balance:	\$2,020,850	\$2,375,868	\$2,020,850	\$1,889,176
Ending Fund Balance:	\$2,020,850	\$2,375,868	\$2,020,850	\$2,020,850

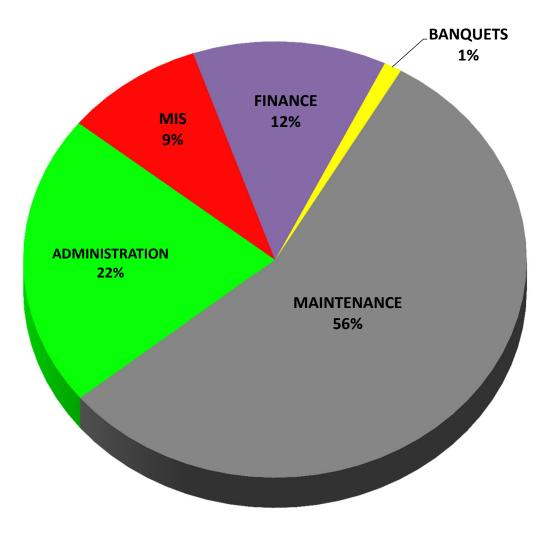
BUDGET WORKSHEET

Niles Park District

	ual Thru ctober	Estimated Total	(6) Requested	(7) Recommended
Fund: 01 -				
GENERAL FUND				
Revenues				
Function: Dept: 00				
Acct Class: INT INTEREST 400099.00 Interest Income 1,896 1,500 1,500	6,957	6,113	1,500	1,500
INTEREST INCOME 1.896 1.500 1.500	6,957	6,113	1,500	1,500
Acct Class: LEAS LEASE INCOME 400046.00 Lease Income 62,319 60,000 60,000	56,454	60,000	70,000	70,000
400049.00 Cell Tower Lease 78,741 108,000 108,000	54,913	73,217	78,000	78,000
LEASE INCOME 141,060 168,000 168,000	111,367	133,217	148,000	148,000
Acct Class: MISC 400003.00 Miscellaneous Revenue 33,992 15,000 15,000	14,334	12,000	15,000	15,000
400005.00 PDRMA Safety 0 0 0	0	0		
400008.00 Cash over/short 0 0 0	0	0		
400010.00 Transfer from fund 0 0 0	0	0		
400011.00 Sponsorships 38,590 20,000 20,000	6,125	20,000	20,000	20,000
MISCELLANEOUS 72,582 35,000 35,000	20,459	32,000	35,000	35,000
Acct Class: RENI RENTAL 400014.00 Meeting Room Rental 8,400 8,400 8,400	4,600	6,000		
RENTAL INCOME 8.400 8.400 8.400	4,600	6,000	0	0
Acct Class: TAX PROPERTY & 1,103,493 1,125,504 1,125,504 1,	1,075,217	1,081,800	1,081,800	1,081,800
400002.00 Person Prop 297,535 250,000 250,000	163,291	250,000	250,000	250,000
PROPERTY & 1,401,028 1,375,504 1,375,504 1,	,238,508	1,331,800	1,331,800	1,331,800
Acct Class: TRAN TRANSFER 400047.00 Transfer from other funds 509,500 503,004 503,004	60,000	450,438	822,206	822,206
TRANSFER FROM 509,500 503,004 503,004	60,000	450,438	822,206	822,206
Dept: 00 2,134,466 2,091,408 2,091,408 1,	1,441,891	1,959,568	2,338,506	2,338,506
Function: 2,134,466 2,091,408 2,091,408 1,	1,441,891	1,959,568	2,338,506	2,338,506
Total Revenues 2,134,466 2,091,408 2,091,408 1,	,441,891	1,959,568	2,338,506	2,338,506

GENERAL FUND EXPENSES BY DEPT







<u>ADMINISTRATION DEPARTMENT</u>

The General Fund is comprised of the Administration, Finance, Park Services and Personnel Department. Unlike other Funds, the General Funds only income is tax dollars and interest income on those tax dollars. The General Fund acts in an overhead capacity.

The Administration Department is made up of the Executive Director, Executive Administrative Coordinator, and the Marketing Director.


The Executive Director acts as the liaison between the Board and the staff. The Executive Director manages the day to day operations of the Park District and serves as the Chief Executive Officer. The duties include assigning all supervisory staff as best serves the Park District needs. The Director is responsible to the Park District Board of Commissioners.

The Executive Administrative Coordinator performs daily administrative support services for the Executive Director and the Board of Commissioners. This work includes producing correspondences, recording and transcribing meeting minutes, organizing and planning employee events and monthly calendars, monthly Board meeting reports, coordinating the election process, assisting with special events, coordinating seminar/conference and travel (when necessary) arrangements and purchasing of office supplies for all facilities.

The Marketing Director serves as the public relations and marketing coordinator. This person is responsible for promoting the Park District, thereby improving public understanding and awareness.

			Dries		Currer	nt Year		(6)	(7)
			Prior Year	Original	Amended	Actual Thru	Estimated		
Month: 10/31/2016	Expenditures		Actual	Budget	Budget	October	Total	Requested	Recommended
	Function:								
		Dept: 10 GENERAL							
		ADMINISTRATION							
Acct Class: ADMI ADMINISTRATION EXPENSES									
500020.00 Postage			10,463	10,000	10,000	7,054	10,500	10,500	10,500
500021.00 Printing			26,956	30,000	30,000	22,571	26,769	28,000	28,000
500022.00 Dues and Memberships			7,962	9,250	9,250	7,764	8,000	8,000	8,000
500023.00 Travel Expense			0	3,000	3,000	0	3,000	3,000	3,000
500024.00 Conference Expense			8,249	6,000	6,000	1,617	6,000	6,000	6,000
500025.00 Seminar Expense			0	0	0	0	0		
500026.00 Lodging Expense			0	0	0	0	0		
Fun	d: 01 - Expenditures								
	Function:	Dept: 10 GENERAL							
Acct Class: ADMI		.,							
500028.00 Special Services			1,379	2,000	2,000	7,179	26,000	80,000	80,000
500029.00 Equipment			0	0	0	722	962	1,000	1,000
500031.00 Office Expense			2,820	3,000	3,000	3,148	4,090	3,500	3,500
500032.00 Legal Service & Fees			36,431	30,000	30,000	15,479	20,000	20,000	20,000
500035.00 Administrative Activities			2,997	10,000	10,000	6,420	7,973	10,000	10,000
500036.00 Office Furniture			0	0	0	0	0		
500038.00 Sponsorship			107	0	0	588	784		
500041.00 Advertising			9,083	6,000	6,000	9,121	11,213	10,000	10,000
500044.00 Reference Materials			408	500	500	435	537	500	500
500045.00 Uniforms & Clothing			599	500	500	564	752	800	800
500072.00 Commissioner Functions			5,133	6,000	6,000	4,766	5,288	6,000	6,000
		ADMINISTRATION	112,587	116,250	116,250	87,428	131,868	187,300	187,300
Acct Class: INSU INSURANCE 500096.00 Vision Insurance			695	498	498	616	695	764	764
500097.00 Health Insurance			39,955	43,128	43,128	35,132	45,987	50,724	50,724
500098.00 Dental Insurance			2,406	2,100	2,100	1,895	2,843	3,128	3,128
500099.00 Life Insurance			252	99	99	217	252	277	277
		INSURANCE EXPENSE	43,308	45,825	45,825	37,860	49,777	54,893	54,893
Acct Class: PAYR PAYROLL									
500001.00 Regular Salaries			239,418	283,135	283,135	196,452	230,000	265,265	265,265
500002.00 Part time Salaries			0	0	0	0	0		
500003.00 Overtime			0	0	0	0	0		
500004.00 Vacation			35,363	0	0	35,442	44,563		
500005.00 Sick Pay			2,599	0	0	1,454	1,938		
500006.00 Temporary/Seasonal Pay			0	0	0	0	0		
500007.00 Holiday			8,993	0	0	4,766	6,355		
500007.01 Personal Time			5,262	0	0	4,771	6,361		
		PAYROLL EXPENSES	291,635	283,135	283,135	242,885	289,217	265,265	265,265
		GENERAL	447,530	445,210	445,210	368,173	470,862	507,458	507,458

			Prior		Curre	ent Year		(6)	(7)
11 11 10/04/0040			Year	Original	Amended	Actual Thru	Estimated		
Month: 10/31/2016		Dept: 20	Actual	Budget	Budget	October	Total	Requested	Recommended
		MANAGEMENT INFO SYSTEMS							
Acct Class: ADMI 500020.00 Postage			0	0	0	37	49		
500022.00 Dues and Memberships			0	0	0	0	0		
500024.00 Conference Expense			0	0	0	0	0		
500027.00 Training			0	0	0	0	0		
500028.00 Special Services			92,587	97,000	97,000	57,600	76,800	97,000	97,000
Fund: 01	- Expenditures Function:								
		Dept: 20							
Acct Class: ADMI 500029.00 Equipment			22,383	53,000	53,000	39,872	52,583	53,000	53,000
500030.00 Minor Equipment/Parts			382	3,000	3,000	594	792	3,000	3,000
500031.00 Office Expense			12,523	12,000	12,000	8,155	9,310	12,000	12,000
500036.00 Office Furniture			0	0	0	0	0		
500044.00 Reference Materials			0	0	0	0	0		
500046.00 Hardware/Software			18,450	46,800	46,800	23,834	31,567	34,300	34,300
500047.00 Software Expense			30,226	10,000	10,000	4,976	6,518	10,000	10,000
		ADMINISTRATION	176,551	221,800	221,800	135,068	177,619	209,300	209,300
Acct Class: INSU INSURANCE 500097.00 Health Insurance			0	0	0	0	0		
500098.00 Dental Insurance			0	0	0	0	0		
500099.00 Life Insurance			0	0	0	0	0		
		INSURANCE EXPENSE	0	0	0		0	0	
Acct Class: PAYR PAYROLL 500001.00 Regular Salaries			0	0	0	0	0		
500002.00 Part time Salaries			0	0	0	0	0		
500003.00 Overtime			0	0	0	0	0		
500004.00 Vacation			0	0	0	0	0		
500005.00 Sick Pay			0	0	0	0	0		
500006.00 Temporary/Seasonal Pay			0	0	0	0	0		
500007.00 Holiday			0	0	0	0	0		
		PAYROLL EXPENSES	0	0	0	0	0	0	
		MANAGEMENT INFO	176,551	221,800	221,800	135,068	177,619	209,300	209,300



Experience The Rewards!

FINANCE DEPARTMENT

The Park District's Finance Department provides all accounting services, performs investment and cash management activities and coordinates capital financing, purchasing, budget preparation and control, as well as audit preparation and compliance. As required by statute, the Finance Director provides regular reports on the fiscal condition of the Park District to the Board of Commissioners.

The Finance Department is staffed by the Director of Finance, 1 Accountant, and 1 Assistant Accountant.

The Director of Finance coordinates all of the financial affairs of the Park District, establishes and maintains necessary controls, and supervises the employees and activities of the Finance Department. The Objectives of the Finance Department are as follows:

- Operate accounting systems in conformance with professional accounting practice and statutory requirements.
- Prepare regular reports on the financial condition of the Park District as directed by the Commissioners or required by statute.
- Develop and recommend to the Commissioners arrangements for the efficient financing of capital improvements.
- Perform financial planning through the identification of future expenses and analysis of potential revenue sources.
- Review all departmental payment requests, prepare documents for consideration by the Commissioners, and disburse all approved funds in a timely manner.
- Invest temporarily idle funds to earn the highest possible return while at all times protecting the safety of principal through the use of sound investment practices.
- Efficiently collect and process all receipts in order to maximize investment earnings, while conforming to investment guidelines.
- Maintain accurate and efficient information services to support billing, collections, accounting and document preparation.
- Establish purchasing procedures and assist operating departments to achieve optimum value for funds expended for equipment, supplies and services.
- Provide budget preparation support to the Executive Director and operating departments to assure accuracy and timely submission to the Commissioners.
- Coordinate budget implementation to assure conformance with funding limits and other budgetary controls.
- Facilitate the collection of information required for the development of the annual audit and preparation
 of the comprehensive annual report.
- Monitor and pay all debt issues relating to capital improvements or purchases.

			Prior	Current Year			(6)	(7)	
			Year	Original	Amended	Actual Thru	Estimated		
Month: 10/31/2016		Dept: 30 FINANCE	Actual	Budget	Budget	October	Total	Requested	Recommended
		DEPARTMENT							
		DEFARTMENT							
Acct Class: ADMI									
500020.00 Postage			2,175	3,000	3,000	3,005	2,598	3,000	3,00
500021.00 Printing			3,704	3,000	3,000	2,458	3,102	3,300	3,30
500022.00 Dues and Memberships			1,084	2,000	2,000	1,620	1,900	2,000	2,00
500023.00 Travel Expense			443	0	0	0	0		
500024.00 Conference Expense			0	450	450	0	0	450	45
500025.00 Seminar Expense			0	0	0	0	0		
500027.00 Training			0	0	0	0	0		
500028.00 Special Services			10,053	10,000	10,000	5,529	7,312	10,000	10,00
500029.00 Equipment			4,493	1,000	1,000	125	167	1,000	1,00
500031.00 Office Expense			2,494	3,500	3,500	2,573	3,260	3,500	3,50
500033.00 Human Resources			5,016	8,000	8,000	3,796	5,061	7,000	7,00
Fund: 0	11 -								
	Expenditures Function:								
	i diretori.	Dept: 30 FINANCE							
Acct Class: ADMI									
500036.00 Office Furniture			0	0	0	0	0		
500041.00 Advertising			1,097	1,500	1,500	1,706	2,049	2,000	2,00
500044.00 Reference Materials			0	0	0	0	0		
500045.00 Uniforms & Clothing			297	500	500	0	0	500	50
		ADMINISTRATION	30,856	32,950	32,950	20,812	25,449	32,750	32,75
Acct Class: INSU INSURANCE 500096.00 Vision Insurance			892	900	900	743	892	990	99
500097.00 Health Insurance			46,286	53,136	53,136	43,725	49,971	55,106	55,10
500098.00 Dental Insurance			3,593	3,600	3,600	3,143	3,593	3,960	3,96
500099.00 Life Insurance			168	66	66	140	168	184	18
		INSURANCE EXPENSE	50,939	57,702	57,702	47,751	54,624	60,240	60,24
Acct Class: PAYR PAYROLL 500001.00 Regular Salaries			149,886	183,984	183,984	132,826	172,673	198,469	198,46
500002.00 Part time Salaries			3,856	5,000	5,000	1,362	2,000	,	,
500003.00 Overtime			0	0	0	0	0		
500004.00 Vacation			14,367	0	0	8,964	11,952		
500005.00 Sick Pay			7,978	0	0	819	1,046		
500007.00 Holiday			4,975	0	0	3,273	4,364		
500007.01 Personal Time			4,538	0	0	3,504	4,672		
500007.01 1 GISONAI TIING		PAYROLL EXPENSES		188,984	188,984	150,748	196,707	198,469	198.46
			185,600						
		FINANCE	267,395	279,636	279,636	219,311	276,780	291,459	291,45



PARK SERVICES DEPARTMENT

The Park Services Department is made up of 9 full-time employees and 1 full time secretary. In the months of May through August the Park Services Department hires and additional 15 part time summer staff.

Duties and responsibilities for the department vary depending on the time of the year. During the months of March and April the pools are cleaned and pumps are serviced in preparation for the opening day in May. Other areas that are addressed within these months are the aeration, over seeding and fertilization of all ball fields, cleaning of all landscape beds, and preparation of the Districts annual flower planting. Mowing operations begin in April and end in November depending on weather conditions.

During the months of November through February the department maintains and repairs all equipment, repairs picnic tables, and identification signs. Snow removal becomes one of the major responsibilities during the winter. All sidewalks, parking lots, and walkways are cleared of snow and salted for the safe use by our patrons.

The Park Services Department stays current on all current recommendations of PDRMA and also attends various safety seminars. All playground equipment is routinely checked for safety and appearance.

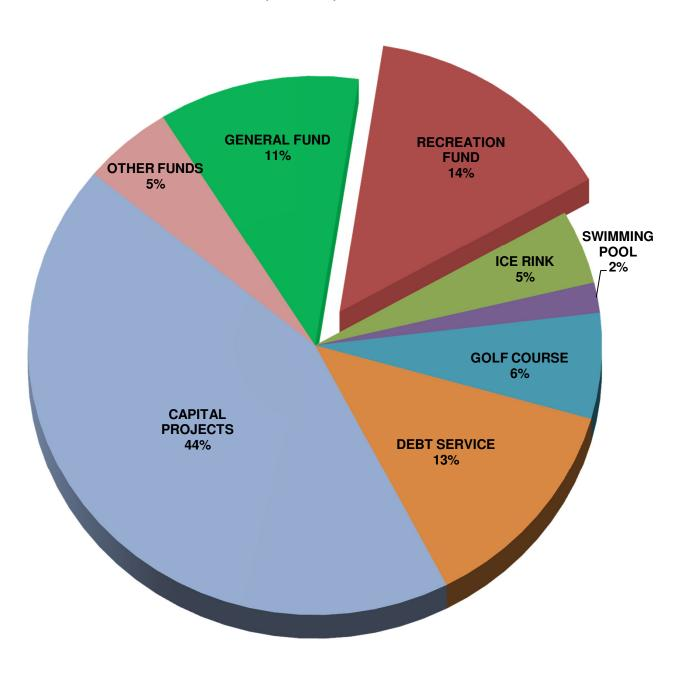
The Niles Park District fleet currently is at 20 vehicles ranging from automobiles, pick up trucks, vans, and dump trucks. The fleet is monitored and repaired by the equipment foreman who is responsible for the upkeep and daily maintenance of all vehicles.

			Current		rrent Year			(7)
Month: 10/31/2016		Prior Year Actual	Original Budget	Amended Budget	Actual Thru October	Estimated Total	(6) Requested	(7) Recommended
WOITEL. 10/3/1/2010	Dept: 40 MAINTENANCE	Actual	Buuget	Budget	October	Total	Requesteu	Recommended
	DEPARTMENT							
Acct Class: ADMI 500009.00 Safety		136	300	300	373	301	300	300
500020.00 Postage		19	30	30	-29	-38	30	30
500021.00 Printing		0	0	0	0	0		
500022.00 Dues and Memberships		493	200	200	0	0	500	500
500023.00 Travel Expense		0	0	0	0	0		
500024.00 Conference Expense		0	0	0	0	0		
500025.00 Seminar Expense		487	240	240	105	140	240	240
500026.00 Lodging Expense		0	0	0	0	0		
500027.00 Training		540	200	200	0	0	200	200
500028.00 Special Services		41,215	34,428	34,428	19,350	18,970	37,428	37,428
500029.00 Equipment		67,430	11,100	11,100	11,795	15,726	37,100	37,100
500030.00 Minor Equipment/Parts		415	900	900	492	656	1,300	1,300
500031.00 Office Expense		881	1,000	1,000	307	346	1,000	1,000
Fund: 01 -								
Expenditures Function:	Dept: 40							
Acct Class: ADMI	Бері. 40							
500036.00 Office Furniture		0	0	0	0	0		
500041.00 Advertising		192	240	240	370	107	240	240
500044.00 Reference Materials		0	0	0	0	0		
500045.00 Uniforms & Clothing		3,018	3,100	3,100	1,065	3,100	3,300	3,300
	ADMINISTRATION	114,826	51,738	51,738	33,828	39,308	81,638	81,638
Acct Class: INSU INSURANCE 500096.00 Vision Insurance		2,672	2,796	2,796	2,308	2,787	3,631	3,631
500097.00 Health Insurance		139,024	162,660	162,660	124,071	144,273	186,445	186,445
500098.00 Dental Insurance		9,833	9,888	9,888	8,084	9,131	11,725	11,725
500099.00 Life Insurance		959	1,008	1,008	840	924	1,294	1,294
	INSURANCE EXPENSE	152,488	176,352	176,352	135,303	157,115	203,095	203,095
Acct Class: MAIN MAINTENANCE								
500049.00 Fuel (gas & diesel)		34,258	50,000	50,000	19,507	32,010	40,000	40,000
500050.00 Automotive Vehicle		11,877	11,925	11,925	6,091	7,361	11,925	11,925
500051.00 Tires		4,228	3,750	3,750	1,794	2,391	3,000	3,000
500052.00 Facility Cleaning		14,077	12,708	12,708	7,920	10,560	14,000	14,000
500053.00 Sanitation Service by		11,348	10,369	10,369	7,956	8,943	10,668	10,668
500054.00 Equipment Maintenance		7,877	8,600	8,600	7,813	10,021	8,600	8,600
500055.00 Materials/Supplies		50,757	52,127	52,127	19,759	40,000	52,000	52,000
500056.00 Land & Building		821	19,000	19,000	0	0	59,000	59,000
500057.00 Maint of Buildings		7,388	6,800	6,800	276	329	14,400	14,400
	MAINTENANCE	142,631	175,279	175,279	71,116	111,615	213,593	213,593
Acct Class: PAYR PAYROLL 500001.00 Regular Salaries		502,063	612,768	612,768	406,483	528,427	686,992	686,992
500002.00 Part time Salaries		0	0	0	0	0		
500003.00 Overtime		21,967	19,992	19,992	11,925	15,594	19,992	19,992
500004.00 Vacation		42,339	0	0	32,825	42,994		
500005.00 Sick Pay		13,771	0	0	16,818	20,839		
500006.00 Temporary/Seasonal Pay		22,649	30,000	30,000	10,031	25,000	30,000	30,000
500007.00 Holiday		19,677	0	0	12,018	15,813		
500007.01 Personal Time		9,297	0	0	8,360	10,843		
	PAYROLL EXPENSES	631,763	662,760	662,760	498,460	659,510	736,984	736,984
Acct Class: UTIL UTILITIES								
500058.00 Gas Services (Heating)		9,820	15,000	15,000	5,727	7,807	11,000	11,000
500059.00 Electric Service		22,135	25,000	25,000	14,622	20,875	23,000	23,000
500060.00 Water Service		2,116	2,004	2,004	1,508	1,824	2,000	2,000
Fund: 01 - Expenditures								
Function:								
Acct Class: UTIL UTILITIES	Dept: 40							
500061.00 Telephone Service		31,488	32,400	32,400	24,029	30,354	32,000	32,000
	UTILITIES	65,559	74,404	74,404	45,886	60,860	68,000	68,000
	MAINTENANCE	1,107,267	1,140,533	1,140,533	784,593	1,028,408	1,303,310	1,303,310

		Prior	Current Year				(6)	(7)	
		Year	Original	Amended	Actual Thru	Estimated			
Month: 10/31/2016		Actual	Budget	Budget	October	Total	Requested	Recommended	
	Dept: 45 BANQUETS								
Acct Class: ADMI 500028.00 Special Services		790	1,229	1,229	1,388	1,850	1,229	1,229	
500029.00 Equipment		0	0	0	0	0			
	ADMINISTRATION	790	1,229	1,229	1,388	1,850	1,229	1,229	
Acct Class: MAIN MAINTENANCE 500052.00 Facility Cleaning		0	0	0	0	0			
500054.00 Equipment Maintenance		3,259	3,000	3,000	3,037	4,049	25,750	25,750	
500056.00 Land & Building		0	0	0	0	0			
	MAINTENANCE	3,259	3,000	3,000	3,037	4,049	25,750	25,750	
	BANQUETS	4,049	4,229	4,229	4,425	5,899	26,979	26,979	
	Function:	2,002,792	2,091,408	2,091,408	1,511,570	1,959,568	2,338,506	2,338,506	
	Total Expenditures	2,002,792	2,091,408	2,091,408	1,511,570	1,959,568	2,338,506	2,338,506	
	GENERAL FUND	131,674	0	0	-69,679	0	0	0	

RECREATION FUND EXPENSES

\$2,962,144



FY 2017 Budget



RECREATION FUND (02)

	2017	2016		2015
	Budget	Budget	Projected	Actual
Revenues	\$3,803,352	\$3,717,281	\$3,846,221	\$3,752,907
Expenses	\$2,962,144	\$2,962,355	\$2,799,579	\$2,691,805
D		Φ7F.4.000	Φ4 040 040	Φ1 001 100
Revenues Less Expenses:	\$841,208	\$754,926	\$1,046,642	\$1,061,102
Transfers (to)/from other Funds:	(\$961,590)	(\$754,926)	(\$576,894)	(\$696,000)
Opening Fund Balance:	\$6,368,239	\$6,347,515	\$5,898,491	\$5,533,389
Ending Fund Balance:	\$6,247,857	\$6,347,515	\$6,368,239	\$5,898,491

	_							
		Prior Year	Original	Currer Amended	nt Year Actual Thru	Estimated	(6)	(7)
Month: 10/31/2016		Actual	Budget	Budget	October	Total	Requested	Recommended
Fund: 02 -								
RECREATION	V							
FUND								
Revenues								
Function:								
	Dept: 00							
Acct Class: INT INTEREST								
400099.00 Interest Income		23,202	9,996	9,996	10,859	8,000	6,000	6,000
	INTEREST INCOME	23,202	9,996	9,996	10,859	8,000	6,000	6,000
Acct Class: MISC 400003.00 Miscellaneous Revenue		3,522	3,000	3,000	2,130	2,840	3,000	3,000
		3,608	3,000	3,000	2,130	2,040	3,000	3,000
400007.00 Special Event Donations 400008.00 Cash over/short		3,000	0	0	0	0		
400010.00 Cash over/short		0	0	0	0	0	100,342	110,142
400013.00 Vending		8,863	6,996	6,996	6,552	8,562	8,000	8,00
	MISCELLANEOUS	15,993	9,996	9,996	8,682	11,402	111,342	121,142
Acct Class: TAX PROPERTY & 400001.00 Property Taxes		867,170	885,000	885,000	841,770	850,000	850,000	850,000
	PROPERTY &	867,170	885,000	885,000	841,770	850,000	850,000	850,000
			904,992					977,142
	Dept: 00	906,365	904,992	904,992	861,311	869,402	967,342	977,142
	Dept: 50							
	PROGRAM DEPARTMENT							
	DEFARTMENT							
Acct Class: PROR PROGRAM Fund: 02 -								
Revenues								
Function:	D 50 DD00D444							
Acct Class: PROR PROGRAM	Dept: 50 PROGRAM							
400100.00 Cooking Monsters		0	0	0	480	640		
400102.00 Ceramics		0	0	0	0	0		
400105.00 July Fourth		2,562	2,500	2,500	2,415	2,415	2,500	2,500
400106.00 Explorers and Voyagers		188,096	160,000	160,000	209,114	209,114	185,000	185,000
400108.00 Pre/Post Camp		35,500	32,000	32,000	36,109	36,109	34,000	34,000
400109.00 Pint size pioneers		37,741	33,000	33,000	39,714	39,714	35,000	35,000
400110.00 Kiddie Camp		13,202	14,000	14,000	14,910	14,910	14,000	14,000
400111.00 Discovers Camp		40,013	40,000	40,000	36,083	36,083	35,000	35,000
400112.00 Tots Gym		115	3,000	3,000	3,691	3,691	3,000	3,000
400113.00 Early Childhood		1,048	1,200	1,200	0	0	2,496	2,496
400116.00 Dance Classes		35,555	30,000	30,000	46,213	46,213	37,000	37,000
400120.00 Recreation Birthday		11,184	8,000	8,000	7,131	7,131	8,000	8,000
400121.00 On my own		13,974	9,050	9,050	13,989	13,989	11,000	11,000
400123.00 Moovin & Groovin		321	1,105	1,105	2,509	3,232	2,000	2,000
400124.00 Pre School		231,505	252,350	252,350	284,743	250,000	252,350	252,350
400126.00 Music Lessons		40,042	40,000	40,000	52,594	45,000	45,000	45,000
400130.00 Parents Afternoon Out		1,587	1,700	1,700	1,178	1,571	1,700	1,700
400131.00 Art Classes		0	0	0	0	0	,	.,, 0
400134.00 Budding Picassos		0	500	500	870	1,240	2,000	2,000
400143.00 Mini All Stars		318	1,000	1,000	0	0	1,000	1,000
400210.00 Tae Kwon Do		32,479	28,400	28,400	31,368	28,000	28,400	28,400
	PROGRAM REVENUE	685,242	657,805	657,805	783,111	739,052	699,446	699,446
Acct Class: RENI RENTAL	I NOOMAWI NEVEROL	000,242	001,000	JU1,0UJ	700,111	100,002	000,440	055,440
400014.00 Meeting Room Rental		810	1,000	1,000	1,135	1,380	1,000	1,000
400015.00 Rec Center Rental		10,260	7,600	7,600	9,655	11,707	9,000	9,000
	RENTAL INCOME	11,070	8,600	8,600	10,790	13,087	10,000	10,000
Acct Class: SPEV SPECIAL					*****			
400070.00 Special Events		22,866	15,000	15,000	11,239	14,089	20,000	20,000
	SPECIAL EVENTS	22,866	15,000	15,000	11,239	14,089	20,000	20,000
Acct Class: TTF TAM TENNIS								
400104.00 Fitness Classes		0	0	0	640	0		
400 T04.00 Fitness Classes								
400104.00 Filiness Classes	TAM TENNIS FITNESS	0	0	0	640	0	0	
400 To 4.00 Fitness classes	TAM TENNIS FITNESS PROGRAM	719,178	0 681,405	0 681,405	805,780	766,228	729,446	729,446

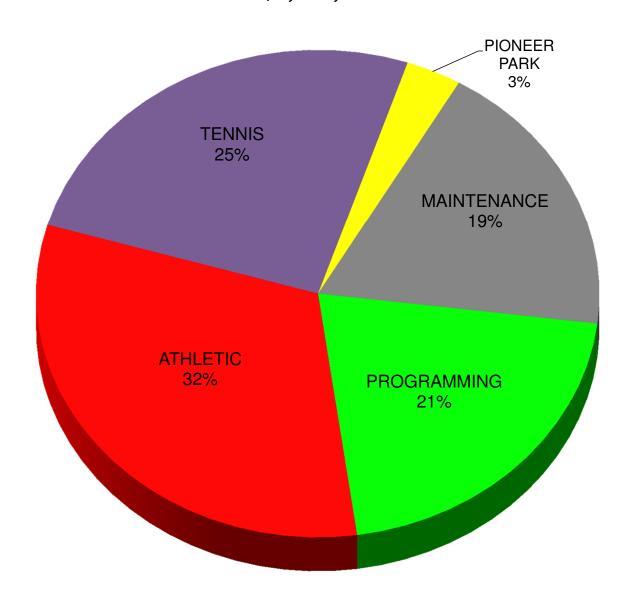
ATHLETIC

			Current Year		4 V	par		(7)
Month: 10/31/2016		Prior Year	Original	Amended	Actual Thru	Estimated	(6) Requested	(7) Recommended
Acct Class: ATPR ATHLETIC		Actual	Budget	Budget	October	Total	-	
400201.00 Tee Ball		5,633	10,660	10,660	9,874	9,949	9,500	9,50
400202.00 Sports Camp Fund: 02 -		166,685	166,879	166,879	132,952	133,208	134,022	134,02
Revenues								
Function:	Dept: 60 ATHLETIC							
Acct Class: ATPR ATHLETIC		45.445	40.000	40.000	40.040	47.000	10.050	10.05
400203.00 Gymnastics 400204.00 Girls 12"		15,445	18,000	18,000	13,210	17,229	18,250	18,25
400205.00 Fall Girls 12"		46,475 661	16,776 32,070	16,776 32,070	45,711 0	13,710 32,000	13,300 32,400	13,30 32,40
400206.00 Mens 16"		26,995	27,100	27,100	30,175	30,750	27,100	27,10
400207.00 Mens 12"		6,885	6,975	6,975	6,975	6,975	6,975	6,97
400208.00 Youth Basketball		350,247	357,450	357,450	383,244	390,000	392,080	392,08
400209.00 Youth Instruction		24,386	24,177	24,177	16,192	20,960	30,979	30,97
400211.00 Whiffle Ball		0	3,200	3,200	0	0	3,200	3,20
400212.00 Soccer		67,782	70,475	70,475	55,866	73,755	75,000	75,00
400213.00 Co-rec 14" Mushball		17,065	19,600	19,600	20,375	20,375	19,950	19,95
400218.00 Co Rec Mushball		0	0	0	0	0	1,600	1,60
400220.00 Open Volleyball		926	700	700	526	672	700	70
400221.00 Mens Basketball		28,831	29,000	29,000	19,942	26,589	36,000	36,00
400222.00 Baseball Cage Rental		0	750	750	0	0	20,000	20.00
400223.00 Softball Tournaments 400224.00 Fall Basketball Classics		5,000 0	8,000 5,600	8,000 5,600	17,100 0	17,100 0	20,000 5,600	20,00 5,60
400224.00 Pall basketuali classics 400226.00 Rookie Ball		6,517	6,765	6,765	5,869	5,869	7,650	7,65
400227.00 Youth Volleyball		17,877	18,450	18,450	28,199	28,199	24,750	24,75
400228.00 Dodgeball		67,421	84,900	84,900	67,599	67,000	71,425	71,42
400229.00 Mens 16" Tournament		0	0	0	0	0		
400231.00 Fall Baseball League		58,136	59,655	59,655	71,369	71,369	67,250	67,25
400235.00 Flag Football		0	0	0	0	0		
	ATHLETIC PROGRAM	912,967	967,182	967,182	925,178	965,709	997,731	997,73
Acct Class: MISC								
400219.00 Open Gym		94,726	72,300	72,300	57,580	74,832	95,000	95,00
Acct Class: RENI RENTAL	MISCELLANEOUS	94,726	72,300	72,300	57,580	74,832	95,000	95,00
400230.00 Gym/Field Rentals		16,575	6,975	6,975	5,925	7,900	6,975	6,97
	RENTAL INCOME	16,575	6,975	6,975	5,925	7,900	6,975	6,97
	ATHLETIC	1,024,268	1,046,457	1,046,457	988,683	1,048,441	1,099,706	1,099,70
	Dept: 65 TAM							
	TENNIS							
Acct Class: MISC 40004.00 Guest Fees		19,131	20,150	20,150	14,406	18,636	18,850	18,85
400013.00 Vending		0	0	20,130	0	0	10,000	10,00
	MISCELLANEOUS	19,131	20,150	20,150	14,406	18,636	18,850	18,85
Acct Class: PROR PROGRAM	IIIIOOEED WEGGG	10,101	20,100	20,100	,	10,000	10,000	10,00
400809.00 Adult Tennis Programs		142,738	116,000	116,000	107,894	136,821	135,000	135,00
Fund: 02 - Revenues								
Function:								
Acct Class: PROR PROGRAM	Dept: 65 TAM TENNIS							
400810.00 Junior Tennis Programs		140,948	135,500	135,500	98,884	128,460	125,000	125,00
100811.00 Private Lessons		190,092	173,200	173,200	139,326	182,268	190,000	190,00
400814.00 Senior League		8,116	7,800	7,800	8,650	11,344	7,800	7,80
400815.00 Tennis Tournaments		3,498	2,952	2,952	2,996	3,935	3,500	3,50
400817.00 Greater Suburban		2,040	1,100	1,100	840	0	1,100	1,10
	PROGRAM REVENUE	487,432	436,552	436,552	358,590	462,828	462,400	462,40
Acct Class: PRSH PRO SHOP 100016.00 Racquet Stringing		0	0	0	0	0		
100028.00 Pro Shop		2,585	1,300	1,300	3,651	4,556	3,600	3,60
er er er	PRO SHOP	2,585	1,300	1,300	3,651	4,556	3,600	3,60
Acct Class: TAMC TAM TENNIS		,	,	,- · · ·	-1	,	-,	2,00
100802.00 Court Fees		204,975	196,000	196,000	175,213	229,574	197,000	197,00
	TAM TENNIS COURT	204,975	196,000	196,000	175,213	229,574	197,000	197,00
Acct Class: TAMT TAM TENNIS 100805.00 Resident Tennis		6,969	5,025	5,025	2,918	3,384	4,450	4,45
100806.00 Non Resident Tennis		6,969 99,450	5,025 120,700	120,700	2,918 119,697	3,384 120,000	4,450 120,900	120,90
TOURS THORITOGRAPH TOURS	TAM TENNIS	106,419	125,725	125,725	122,615	120,000	125,350	120,90
	I AIVI I EIVINO	100,419	120,720	120,120	122,010	123,304	120,330	120,35
Acct Class: TTF TAM TENNIS								

		Prior		Currer	nt Year		(6)	(7)
		Year	Original	Amended	Actual Thru	Estimated	(0)	(11
Month: 10/31/2016		Actual	Budget	Budget	October	Total	Requested	Recommended
400796.00 Personal Training		6,160	4,200	4,200	5,035	6,713	5,000	5,000
400799.00 Fitness Guest Fees		1,905	900	900	1,105	1,460	1,500	1,500
400800.00 Resident Fitness		47,324	51,000	51,000	49,726	50,000	52,100	52,100
400801.00 Non-Resident Fitness		71,393	92,500	92,500	75,138	80,000	82,700	82,700
	TAM TENNIS FITNESS	126,782	148,600	148,600	131,004	138,173	141,300	141,300
	TAM TENNIS	947,324	928,327	928,327	805,479	977,151	948,500	948,500
	Dept: 70 PIONEER PARK DEPARTMENT							
Acct Class: PIOR PIONEER PARK 400018.00 Pioneer Park		22.438	21,000	21,000	28,132	29,000	21,000	21,000
400301.00 Mini Golf		45,826	48,150	48,150	61,019	62,000	50,000	50,000
400302.00 Batting Cages		73,570	72,500	72,500	82,293	83,000	73,250	73,250
400303.00 Field House Rental		225	0	0	75	100		
400604.00 Golfview Concessions		13,713	14,450	14,450	8,175	10,899	14,450	14,450
	PIONEER PARK	155,772	156,100	156,100	179,694	184,999	158,700	158,700
	PIONEER PARK	155,772	156,100	156,100	179,694	184,999	158,700	158,700
	Function:	3,752,907	3,717,281	3,717,281	3,640,947	3,846,221	3,903,694	3,913,494
Fund: 02 -								
	Total Revenues	3,752,907	3,717,281	3,717,281	3,640,947	3,846,221	3,903,694	3,913,494

RECREATION FUND EXPENSES BY DEPT

\$2,962,144





PARK SERVICES DEPARTMENT

The Park Services Department is made up of 9 full-time employees and 1 full time secretary. In the months of May through August the Park Services Department hires and additional 15 part time summer staff.

Duties and responsibilities for the department vary depending on the time of the year. During the months of March and April the pools are cleaned and pumps are serviced in preparation for the opening day in May. Other areas that are addressed within these months are the aeration, over seeding and fertilization of all ball fields, cleaning of all landscape beds, and preparation of the Districts annual flower planting. Mowing operations begin in April and end in November depending on weather conditions.

During the months of November through February the department maintains and repairs all equipment, repairs picnic tables, and identification signs. Snow removal becomes one of the major responsibilities during the winter. All sidewalks, parking lots, and walkways are cleared of snow and salted for the safe use by our patrons.

The Park Services Department stays current on all current recommendations of PDRMA and also attends various safety seminars. All playground equipment is routinely checked for safety and appearance.

The Niles Park District fleet currently is at 20 vehicles ranging from automobiles, pick up trucks, vans, and dump trucks. The fleet is monitored and repaired by the equipment foreman who is responsible for the upkeep and daily maintenance of all vehicles.

			Prior			nt Year		(6)	(7)
Month: 10/31/2016			Year Actual	Original Budget	Amended Budget	Actual Thru October	Estimated Total	Requested	Recommended
MOTILI. 10/31/2016	Expenditures		Actual	Buaget	Buaget	October	TOTAL	Requesteu	Recommended
	Function:								
		Dept: 40							
		MAINTENANCE							
		DEPARTMENT							
Acct Class: MAIN MAINTENANCE									
500049.00 Fuel (gas & diesel)			235	500	500	275	366	500	500
500049.01 Special Services			14,192	17,925	17,925	12,810	16,079	20,849	20,849
500049.02 Equipment			0	0	0	0	0		
500052.00 Facility Cleaning			75,516	67,077	67,077	50,741	62,976	75,000	75,000
500053.00 Sanitation Service by			5,974	7,052	7,052	5,292	7,056	9,036	9,036
500054.00 Equipment Maintenance			74	0	0	0	0		
500055.00 Materials/Supplies			17,644	20,000	20,000	12,849	13,318	18,000	18,000
500056.00 Land & Building			165,724	243,750	243,750	108,172	230,000	282,500	282,500
500057.00 Maint of Buildings			16,331	18,500	18,500	24,339	31,832	20,000	20,000
		MAINTENANCE	295,690	374,804	374,804	214,478	361,627	425,885	425,885
Acct Class: UTIL UTILITIES									
500058.00 Gas Services (Heating)			10,552	15,000	15,000	5,588	7,342	10,000	10,000
500059.00 Electric Service			68,339	72,000	72,000	45,837	65,303	69,000	69,000
500060.00 Water Service			11,731	7,200	7,200	3,963	11,513	12,000	12,000
500061.00 Telephone Service			29,212	24,000	24,000	28,463	38,314	35,000	35,000
		UTILITIES	119,834	118,200	118,200	83,851	122,472	126,000	126,000
		MAINTENANCE	415,524	493,004	493,004	298,329	484,099	551,885	551,885



Experience The Rewards!

RECREATION DEPARTMENT

The Niles Park District Recreation Department is based on providing fun and safe recreational opportunities for all age groups from tots to seniors for the residents of Niles.

The Recreation Department consists of two full-time employees, eight part time registration/office staff, program instructors, preschool teachers and aides dedicated to providing top customer service, quality programs and services relating to the needs of the community.

Tot classes are offered for tots from twelve months to 5 years of age. Some classes provide interaction between parent and child. Other classes provide the child with their first classroom experience on their own, without their parent. Tot classes offer arts & crafts, sports, dancing, storytelling, cooking, singing songs and socialization. They are offered during the day, as well as, the evening to accommodate the working parent. Six enthusiastic tot instructors with a background in early education and experience working with tots and school aged children instruct these very important classes.

The Bright Beginnings Preschool Program is offered for three and four year old children. The philosophy of the Preschool Program is learning through play. It offers parents a quality choice for their children's beginning education based on the Niles Park District reputation. Activities in art, music, movement, cooking, games, storytelling and dramatic play will help nurture the development of self-control, physical coordination and social and cognitive skills. Classes are offered in both the morning and afternoon. Classes are taught by six teachers with Bachelor's and Early Education degrees and three teacher's aides experienced in working with children. Teachers and aides collaborate together to produce strong, quality preschool programs. They are dedicated and have positive attitudes towards the parents and young children.

Summer camps are designed to give children of all ages a summer to remember. Parents can feel confident that their children will be looked after in a fun, creative and safe environment. Camps are offered at a variety of times and days, including before and after care.

Special events are an important part of the Niles Park District. These events are created to bring the residents of the community and the Park District together. We provide safe and entertaining events for the community.

Month: 10/31/2016	Prior Year Actual	Original Budget	Amended Budget	nt Year Actual Thru October	Estimated Total	(6) Requested	(7) Recommended
Dept: 50 PROGRAM DEPARTMENT		Budget	Budget	October	Total	Requesteu	Recommended
Acct Class: ADMI							
500009.00 Safety	807	700	700	183	244	700	700
500020.00 Postage	135	600	600	143	191	600	600
500021.00 Printing	3,182	3,000	3,000	1,907	2,542	3,000	3,000
500022.00 Dues and Memberships	438	600	600	0	0	600	600
500023.00 Travel Expense	0	0	0	0	0		
500024.00 Conference Expense	275	1,000	1,000	485	0	1,000	1,000
00025.00 Seminar Expense	0	0	0	0	0		
500026.00 Lodging Expense	0	0	0	0	0		
500027.00 Training	0	0	0	0	0		
00028.00 Special Services	0	0	0	0	0	0.000	0.00
00029.00 Equipment	10,492	6,000	6,000	1,462 0	1,471 0	6,000	6,00
500030.00 Minor Equipment/Parts	210	0	3,000			2.000	2.00
00031.00 Office Expense	3,661	3,000	3,000	2,501	3,050	3,000	3,00
500034.00 Monthly Expenses 500036.00 Office Furniture	43,581 0	50,000 0	50,000 0	16,493 0	47,000 0	49,992	49,99
Fund: 02 -	U	U	U	U	U		
Expenditures Function:							
Dept: 50 PROGRAM							
Acct Class: ADMI 500041.00 Advertising	1,160	1,500	1,500	1,471	1,962	2,000	2,000
00042.00 Scholarships	0	0	0	0	0		
00043.00 Transfer to other funds	696,000	754,926	754,926	0	576,894	951,790	961,590
500044.00 Reference Materials	0	300	300	0	0	300	300
500045.00 Uniforms & Clothing	1,477	2,000	2,000	1,781	2,288	2,000	2,000
ADMINISTRATION	761,418	823,626	823,626	26,426	635,642	1,020,982	1,030,782
EXPENSES and Classic INICIL INICIDANCE							
cct Class: INSU INSURANCE 00096.00 Vision Insurance	494	624	624	515	617	679	679
00097.00 Health Insurance	20,838	36,504	36,504	27,670	33,204	36,629	36,629
00098.00 Dental Insurance	1,620	2,304	2,304	1,921	2,306	2,536	2,536
00099.00 Life Insurance	161	168	168	140	168	185	189
INSURANCE EXPENSE	23,113	39,600	39,600	30,246	36,295	40,029	40,029
xcct Class: PAYR PAYROLL 00001.00 Regular Salaries	94,214	99,300	99,300	71,748	93,273	105,927	105,927
00002.00 Part time Salaries	26,584	29,100	29,100	15,136	19,003	20,000	20,000
00003.00 Overtime	0	0	0	0	0	20,000	20,000
00004.00 Vacation	9,266	0	0	3,915	4,688		
500005.00 Sick Pay	864	0	0	251	334		
500006.00 Temporary/Seasonal Pay	0	0	0	0	0		
500007.00 Holiday	6,745	0	0	1,997	2,663		
60007.01 Personal Time	2,594	0	0	135	180		
PAYROLL EXPENSES	140,267	128,400	128,400	93,182	120,141	125,927	125,92
xcct Class: PROG PROGRAM 00102.00 Ceramics	0	0	0	0	0		
00105.00 July Fourth	23,926	28,000	28,000	27,088	27,088	28,000	28,00
00106.00 Explorers and Voyagers	69,701	70,000	70,000	72,487	72,487	75,000	75,00
00108.00 Pre/Post Camp	4,204	3,000	3,000	4,382	4,382	4,500	4,500
i00109.00 Pint size pioneers	13,456	14,000	14,000	13,368	13,368	14,000	14,00
00110.00 Kiddie Camp	4,736	5,000	5,000	5,255	5,255	5,000	5,00
00111.00 Discovers Camp	15,146	16,000	16,000	11,972	11,972	13,700	13,70
00112.00 Tots Gym	332	600	600	290	321	600	60
00113.00 Toddler Time	283	400	400	0	0	500	50
00116.00 Dance Classes	11,920	10,000	10,000	14,711	18,930	15,000	15,00
00120.00 Recreation Birthday	3,822	3,000	3,000	2,399	3,034	3,000	3,00
00121.00 On my own	3,031	2,500	2,500	3,700	4,460	4,000	4,00
00123.00 Moovin & Groovin	0	300	300	389	454	500	500
Fund: 02 - Expenditures							
Function: Dept: 50 PROGRAM							
Acct Class: PROG PROGRAM				4			
500124.00 Pre School	129,750	120,000	120,000	94,901	115,527	120,000	120,000
500125.00 Concert Series	8,165	10,800	10,800	8,240	10,987	10,800	10,800
500126.00 Music Lessons	25,186	21,492	21,492	22,211	27,533	22,000	22,000
500130.00 Parents Afternoon Out	792	900	900	600	800	800	800

		Prior		Curre	nt Year		(6)	(7)
		Year	Original	Amended	Actual Thru	Estimated		
Month: 10/31/2016		Actual	Budget	Budget	October	Total	Requested	Recommended
500131.00 Art Classes		0	0	0	0	0		
500134.00 Budding Picassos		97	200	200	68	0	200	200
500143.00 Mini All Stars		151	225	225	0	0	225	225
500210.00 Tae Kwon Do		22,400	24,140	24,140	15,276	22,000	24,140	24,140
	PROGRAM EXPENSES	337,098	330,557	330,557	297,337	338,598	341,965	341,965
Acct Class: RENI RENTAL								
500071.00 Facility Rental		2,991	1,600	1,600	3,237	3,988	3,000	3,000
	RENTAL INCOME	2,991	1,600	1,600	3,237	3,988	3,000	3,000
Acct Class: SPEV SPECIAL								
500070.00 Special Events		27,364	25,200	25,200	15,900	20,571	25,200	25,200
	SPECIAL EVENTS	27,364	25,200	25,200	15,900	20,571	25,200	25,200
Acct Class: UTIL UTILITIES								
500058.00 Gas Services (Heating)		1,514	2,400	2,400	749	1,007	1,500	1,500
500059.00 Electric Service		7,460	7,992	7,992	5,226	7,439	7,800	7,800
500060.00 Water Service		621	300	300	508	589	618	618
500061.00 Telephone Service		1,077	600	600	1,079	1,478	1,552	1,552
	UTILITIES	10,672	11,292	11,292	7,562	10,513	11,470	11,470
	PROGRAM	1,302,923	1,360,275	1,360,275	473,890	1,165,748	1,568,573	1,578,373

		Prior Year	Original	Amended	nt Year Actual Thru	Estimated	(6)	(7)
Month: 10/31/2016	Dept: 60 ATHLETIC DEPARTMENT	Actual	Budget	Budget	October	Total	Requested	Recommended
Acct Class: ADMI	DEFAITMENT							
500009.00 Safety		1,280	1,200	1,200	90	120	2,200	2,200
500020.00 Postage		2,466	3,000	3,000	30	40	3,000	3,000
500021.00 Printing		2,486	5,000	5,000	2,328	4,000	5,000	5,000
500022.00 Dues and Memberships		0	0	0	0	0		
500025.00 Seminar Expense		0	0	0	0	0		
500027.00 Training		0	0	0	0	0		
500028.00 Special Services		7,827	8,300	8,300	6,811	8,015	8,300	8,300
500029.00 Equipment		2,266	14,200	14,200	13,077	14,000	4,200	4,200
500031.00 Office Expense		4,252	2,400	2,400	1,585	2,113	2,400	2,400
500036.00 Office Furniture		0	0	0	0	0	400	480
500041.00 Advertising		0	480	480	0	0	480	
500044.00 Reference Materials 500045.00 Uniforms & Clothing			150	150	679		150	150
Fund: 02 -		1,427	1,620	1,620	0/9	1,600	2,000	2,000
Expenditures								
Function:	Death CO ATHLETIC							
	Dept: 60 ATHLETIC ADMINISTRATION	22,004	36,350	36,350	24,600	29,888	27,730	27,730
Acct Class: ATHE ATHLETIC								
500201.00 Tee Ball		4,658	3,717	3,717	7,101	7,101	3,267	3,267
500202.00 Sports Camp		69,892	76,838	76,838	66,948	66,948	68,116	68,116
500203.00 Gymnastics		11,640	12,778	12,778	6,232	7,021	12,778	12,778
500204.00 Girls 12"		10,029	10,593	10,593	8,540	8,540	8,275	8,275
500205.00 Fall Girls 12"		15,318	11,963	11,963	8,356	11,142	12,463	12,463
500206.00 Mens 16"		20,915	17,781	17,781	15,806	17,000	19,409	19,409
500207.00 Mens 12"		4,439	3,905	3,905	4,362	5,816	4,273	4,273
500208.00 Youth Basketball		136,865	156,377	156,377	146,560	155,000	155,177	155,177
500209.00 Youth Instruction		7,756	9,445	9,445	10,594	13,841	15,187	15,187
500211.00 Whiffle Ball		0	1,720	1,720	0	0	1,720	1,720
500212.00 Soccer		28,094	22,380	22,380	21,218	27,396	23,009	23,009
500213.00 Co-rec 14" Mushball		10,505	11,358	11,358	6,586	8,782	11,379	11,379
500218.00 Co-Rec Mushball		0	0	0	0	0	666	666
500219.00 Open Gym		0	1,000	1,000	-65	250	1,000	1,000
500220.00 Open Volleyball		0	0	0	0	0		
500221.00 Mens Basketball		21,517	20,622	20,622	16,024	21,271	24,771	24,771
500222.00 Baseball Cage Rentals		0	0	0	0	0	40.400	40.400
500223.00 Softball Tournaments		1,772	3,702	3,702	6,829	6,829	10,460	10,460
500224.00 Fall Basketball Classics		1.050	4,324	4,324	0	0	4,324	4,324
500226.00 Rookie Ball		1,858	2,091	2,091	496	661	2,429	2,429
500227.00 Youth Volleyball		4,729	4,319	4,319	7,120	8,000	7,186	7,186
500228.00 Dodgeball		12,594 0	15,042 0	15,042	8,830 0	11,501	12,207	12,207
500229.00 Mens 16" Tournament		30,788		0	18,420	0 23,952	26,546	26,546
500231.00 Fall Baseball League			25,436	25,436 0			20,340	20,540
500235.00 Flag Football	ATHLETIC PROGRAM	393,369	415,391	415,391	359,957	401,051	424,642	424,642
Acct Class: INSU INSURANCE								
500096.00 Vision Insurance		1,312	1,236	1,236	1,093	1,235	1,358	1,358
500097.00 Health Insurance		71,638	82,692	82,692	54,957	76,191	84,052	84,052
500098.00 Dental Insurance		5,062	5,160	5,160	4,291	5,149	5,664	5,664
500099.00 Life Insurance		336	336	336	280	336	370	370
Asst Class, DAVD DAVDOLL	INSURANCE EXPENSE	78,348	89,424	89,424	60,621	82,911	91,444	91,444
Acct Class: PAYR PAYROLL 500001.00 Regular Salaries		203,396	236,004	236,004	168,245	218,719	255,201	255,201
500002.00 Part time Salaries		76,079	93,824	93,824	59,210	75,145	78,000	78,000
Fund: 02 -								
Expenditures Function:	Dool On ATHEFTIO							
Acct Class: PAYR PAYROLL	Dept: 60 ATHLETIC							
500003.00 Overtime		0	0	0	0	0		
500004.00 Vacation		10,941	0	0	7,083	8,661		
500005.00 Sick Pay		7,565	0	0	5,214	6,416		
500006.00 Temporary/Seasonal Pay		0	0	0	0	0		
500007.00 Holiday		7,604	0	0	4,563	6,085		
500007.01 Personal Time		4,251	0	0	2,987	3,800		
	PAYROLL EXPENSES	309,836	329,828	329,828	247,302	318,826	333,201	333,201

		Prior	Prior Current Year					(7)
Month: 10/31/2016		Year Actual	Original Budget	Amended Budget	Actual Thru October	Estimated Total	(6) Requested	Recommended
Acct Class: UTIL UTILITIES 500058.00 Gas Services (Heating)		9,763	15,000	15,000	5,155	6,919	10,000	10,000
500059.00 Electric Service		41,243	45,000	45,000	29,749	41,603	43,683	43,683
500060.00 Water Service		4,607	3,000	3,000	4,527	6,000	6,500	6,500
500061.00 Telephone Service		3,224	2,496	2,496	2,680	3,590	3,769	3,769
	UTILITIES	58,837	65,496	65,496	42,111	58,112	63,952	63,952
	ATHLETIC	862,394	936,489	936,489	734,591	890,788	940,969	940,969



TAM TENNIS DEPARTMENT

The Tam Tennis and Fitness Complex was added as a Park District facility in 2001. The facility has 8 indoor tennis courts, 1 racquetball court, workout facility, aerobic room, locker rooms with whirlpools and sauna, and a full service pro shop.

Tam tennis offers a variety of programs ranging from junior players to seniors. Emphasis is placed on fun, health, and the social benefits that are gained from playing the game of tennis. Focus is placed on the personal growth of the players as the instructors set and achieve their tennis goals at every level. Each player is encouraged to enjoy tennis as a rewarding sport for a lifetime.

The club also offers many fitness programs ranging from aerobics, a workout facility, and karate classes. These new programs stimulate the heart and lungs, improve body tone, increase energy and stamina, and promote awareness of an individuals condition. The instructors try to motivate people to enjoy what they are doing.

			Prior Year	Original	Currer Amended	Actual Thru	Estimated	(6)	(7)
Month: 10/31/2016		Dept: 65 TAM TENNIS	Actual	Budget	Budget	October	Total	Requested	Recommended
		DEPARTMENT							
Acct Class: ADMI 500008.00 Supplies			6,254	11,988	11,988	4,556	5,367	8,000	8,000
500009.00 Safety			365	600	600	4,330	0,307	600	600
500020.00 Postage			415	1,200	1,200	496	800	800	800
500021.00 Printing			2,459	3,360	3,360	1,447	1,929	3,400	3,400
500022.00 Dues and Memberships			316	0,000	0	0	0	0,400	0,400
500023.00 Travel Expense			0	0	0	0	0		
500024.00 Conference Expense			0	0	0	0	0		
500025.00 Seminar Expense			0	0	0	0	0		
500026.00 Lodging Expense			0	0	0	0	0		
500028.00 Special Services			3,903	3,900	3,900	3,900	3,900	3,900	3,900
500029.00 Equipment			13,962	24,755	24,755	17,204	22,547	18,000	18,000
500031.00 Office Expense			699	1,200	1,200	524	648	1,200	1,200
500037.00 Cinice Expense			0	0	0	0	0	1,200	1,200
500041.00 Advertising			1,156	1,992	1,992	645	860	1,992	1,992
500044.00 Reference Materials			0	0	0	0	0	1,002	1,552
500045.00 Uniforms & Clothing			578	2,001	2,001	980	0	1,500	1,500
500045.00 Officialis & Clothing		ADMINISTRATION							
		ADMINISTRATION	30,107	50,996	50,996	29,763	36,051	39,392	39,392
Acct Class: INSU INSURANCE 500096.00 Vision Insurance			272	174	174	257	343	377	377
500097.00 Health Insurance			11,118	12,492	12,492	9,849	10,643	11,776	11,776
	Fund: 02 -		,	,	,	2,2.2		,	,
	Expenditures								
	Function:	Dept: 65 TAM TENNIS							
Acct Class: INSU INSURANCE		Dopt. Go Trus (Estate							
500098.00 Dental Insurance			509	516	516	424	1,019	1,120	1,120
500099.00 Life Insurance			161	168	168	126	168	185	185
		INSURANCE EXPENSE	12,060	13,350	13,350	10,656	12,173	13,458	13,458
Acct Class: MAIN MAINTENANCE									
500049.01 Special Services			3,016	4,889	4,889	3,690	4,420	4,889	4,889
500049.02 Equipment			0	0	0	0	0		
500052.00 Facility Cleaning			14,139	16,176	16,176	10,244	13,658	16,176	16,176
500053.00 Sanitation Service by			1,080	1,130	1,130	746	994	1,130	1,130
500054.00 Equipment Maintenance			5,340	5,559	5,559	966	1,288	1,750	1,750
500055.00 Materials/Supplies			1,438	1,250	1,250	2,297	2,820	1,250	1,250
500056.00 Land & Building			27,330	0	0	0	0	15,000	15,000
500057.00 Maint of Buildings			3,902	4,000	4,000	4,024	5,365	4,000	4,000
		MAINTENANCE	56,245	33,004	33,004	21,967	28,545	44,195	44,195
Acct Class: PAYR PAYROLL			07.004	00.550	00.550	20.400	04.045	100 105	400 405
500001.00 Regular Salaries			87,231	98,556	98,556	62,496	81,245	102,485	102,485
500002.00 Part time Salaries			121,540	127,000	127,000	91,857	115,823	125,000	125,000
500003.00 Overtime			0	0	0	0	0		
500004.00 Vacation			6,481	0	0	6,171	7,568		
500005.00 Sick Pay			729	0	0	619	825		
500007.00 Holiday			2,745	0	0	1,824	2,431		
500007.01 Personal Time			1,154	0	0	1,818	2,424		
		PAYROLL EXPENSES	219,880	225,556	225,556	164,785	210.316	227,485	227,485
Acct Class: PRSH PRO SHOP 500066.00 Racquet Stringing			0	0	0	0	0		
500069.00 Pro Shop			1,704	1,600	1,600	3,985	5,130	5,100	5,100
occosion in consp		PRO SHOP	1,704	1,600	1,600	3,985		5,100	5,100
Acct Class: TAMP TAM TENNIS		FNO SHOF	1,704	1,000	1,000	3,900	5,130	ა, იიი	5,100
500809.00 Adult Tennis Programs			38,280	41,150	41,150	23,295	29,871	37,050	37,050
500810.00 Junior Tennis Programs			63,826	73,800	73,800	37,438	65,000	65,000	65,000
500811.00 Private Lessons			98,869	109,100	109,100	72,718	95,484	116,300	116,300
500812.00 Fitness			70,140	166,740	166,740	107,813	112,000	75,000	75,000
500814.00 Senior League			0	0	0	0	0	,	-,,
500815.00 Tennis Tournaments			1,931	1,650	1,650	1,062	1,416	400	400
500817.00 Greater Suburban			1,540	1,100	1,100	392	523	1,100	1,100
		TAM TENNIS	274,586	393,540	393,540	242,718	304,294	294,850	294,850
Acct Class: UTIL UTILITIES		IAW ILIMINO	214,300	J3J,J4U	J#U,UEU	۷۹۷,/ ۱۵	JU4,234	Z34,03U	254,050
500058.00 Gas Services (Heating)			11,867	20,382	20,382	6,875	8,934	10,000	10,000
. 3/	Fund: 02 -								

Fund: 02 - Expenditures

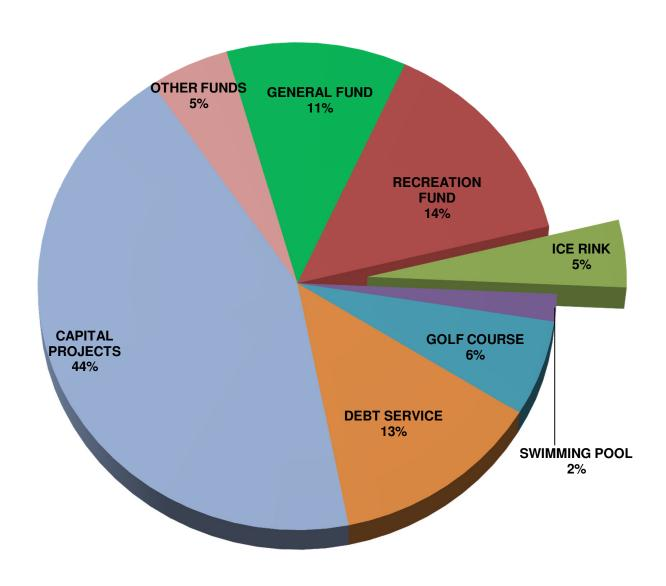
Function:

		Prior	Current Year				(6)	(7)
11 10 10 10 10 10		Year	Original	Amended	Actual Thru	Estimated		
Month: 10/31/2016		Actual	Budget	Budget	October	Total	Requested	Recommended
Acct Class: UTIL UTILITIES 500059.00 Electric Service		100,461	100,000	100,000	72,622	110,131	100,000	100,000
500060.00 Water Service		11,782	10,085	10,085	15,841	21,574	15,000	15,000
500061.00 Telephone Service		7,095	6,600	6,600	6,118	8,271	8,685	8,685
	UTILITIES	131,205	137,067	137,067	101,456	148,910	133,685	133,685
	TAM TENNIS	725,787	855,113	855,113	575,330	745,419	758,165	758,165

		Prior		Currer	nt Year		(6)	(7)
Month: 10/31/2016		Year Actual	Original Budget	Amended Budget	Actual Thru October	Estimated Total	Requested	Recommended
MOHUL 10/31/2010	Dept: 70 PIONEER	Actual	Buugei	Budget	October	TOTAL	Requesteu	Recommended
	PARK DEPARTMENT							
Acct Class: ADMI								
500023.00 Travel Expense		0	0	0	0	0		
500024.00 Conference Expense		0	0	0	0	0		
500026.00 Lodging Expense		0	0	0	0	0		
500029.00 Equipment		0	0	0	100	133		
500030.00 Minor Equipment/Parts		0	0	0	0	0		
500031.00 Office Expense		0	0	0	0	0		
500045.00 Uniforms & Clothing		0	0	0	390	520		
	ADMINISTRATION	0	0	0	490	653	0	0
Acct Class: PAYR PAYROLL 500002.00 Part time Salaries		0	0	0	0	0		
500003.00 Overtime		0	0	0	0	0		
500004.00 Vacation		0	0	0	0	0		
500005.00 Sick Pay		0	0	0	0	0		
500006.00 Temporary/Seasonal Pay		0	0	0	0	0		
500007.00 Holiday		0	0	0	0	0		
	PAYROLL EXPENSES	0	0	0	0	0	0	0
Acct Class: PIOE PIONEER PARK 500301.00 Mini Golf		18,781	20,000	20,800	20.605	20.005	21,757	04.757
			20,800		29,605	29,605		21,757
500302.00 Batting Cages		19,565	17,300	17,300	22,042	25,000	30,730	30,730
500303.00 Concessions		19,406	14,800	14,800	17,173	18,000	20,350	20,350
500604.00 Golfview Concessions	DIONEED DADY	15,397	11,500	11,500	6,691	8,921	11,500	11,500
A . () . (PIONEER PARK	73,149	64,400	64,400	75,511	81,526	84,337	84,337
Acct Class: UTIL UTILITIES 500058.00 Gas Services (Heating)		1,654	2,000	2,000	839	1,172	1,750	1,750
500059.00 Electric Service		1,049	2,000	2,000	539	635	1,500	1,500
500060.00 Water Service		1,400	1,000	1,000	1,011	1,049	1,102	1,102
500061.00 Telephone Service		3,925	3,000	3,000	3,803	5,384	5,653	5,653
	UTILITIES	8,028	8,000	8,000	6,192	8,240	10,005	10,005
	PIONEER PARK	81,177	72,400	72,400	82,193	90,419	94,342	94,342
Fund: 02 -		,	,	,	32,133	,	,	
Expenditures								
	Function:	3,387,805	3,717,281	3,717,281	2,164,333	3,376,473	3,913,934	3,923,734
	Total Expenditures	3,387,805	3,717,281	3,717,281	2,164,333	3,376,473	3,913,934	3,923,734
	RECREATION FUND	365,102	0	0	1,476,614	469,748	-10,240	-10,240

ICE RINK FUND EXPENSES

\$922,836





Experience The Rewards!

ICE RINK

The IceLand facility consists of a 50-week operation. There will be a two week shutdown period scheduled for building and equipment repairs that cannot be completed while the facility is in operation.

Programming takes up a majority of the time at IceLand during the 52 week operation. IceLand Skate School operates 43 weeks a year. Ranger Youth Hockey program operates 38 weeks a year. Public Skating operates 49 weeks a year. Instructional Hockey Clinics operate 33 weeks a year.

Skating School has approximately 2,000 participants annually. This is spread out over four skating sessions. Ranger Hockey annual participation is approximately 500 between fall and spring hockey seasons. Public skating exceeds 4,500 skaters per year.

In addition to these programs, IceLand offers birthday parties, meeting room rentals, ice rentals, private skating and hockey instruction, and vending operations.

Additionally, IceLand offers the following special events; Annual Ice Show, Sweetheart Open Skating Competition, Holiday Classic Youth Hockey Tournament, Holiday Skating Exhibition, Thanksgiving Youth Hockey Tournament, six stars holiday and summer camps and various special open skating events such as teen skates, family nights and holiday public skating.

The IceLand staff consists of 2 full-time and 35 part-time employees. Full time employees consist of the Facility General Manager, and Maintenance Technician. Part-time employees consist of the Skating Director, Skating Instructors, Skate Guards and Facility Supervisors.

It is the purpose of the IceLand skating facility to provide the Niles Park District residents and facility patrons with excellent ice skating and innovative services by developing and expanding our customer base. Also to become the best facility possible, striving for the highest standards of professionalism.

FY 2017 Budget



ICE RINK FUND(03)

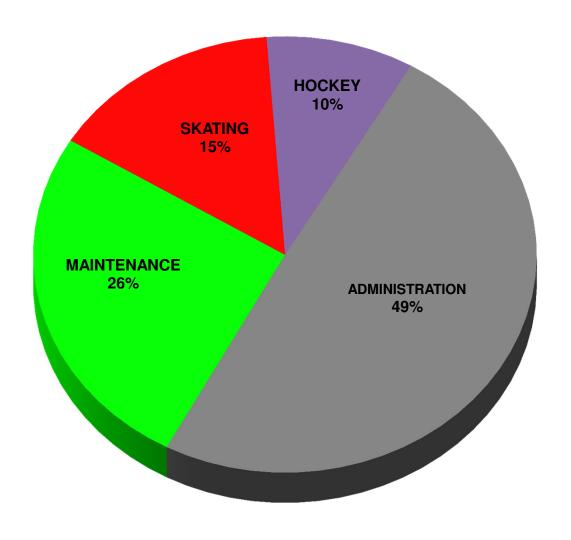
	2017	20	016	2015
	Budget	Budget	Projected	Actual
Revenues	\$1,195,264	\$1,128,305	\$1,160,079	\$1,502,673
Expenses	\$922,836	\$844,270	\$838,536	\$879,653
Revenues Less Expenses:	\$272,428	\$284,035	\$321,543	\$623,020
Transfers (to)/from other Funds:	(\$272,428)	(\$117,078)	\$0	(\$262,000)
Opening Fund Balance:	\$8,217,929	\$7,549,773	\$7,896,386	\$7,535,366
Ending Fund Balance:	\$8,217,929	\$7,716,730	\$8,217,929	\$7,896,386

			Prior			nt Year		(6)	(7)
Month: 10/31/2016			Year Actual	Original Budget	Amended Budget	Actual Thru October	Estimated Total	Requested	Recommende
10/01/2010	Fund: 03 - ICE		710100		244901	00.020.	1000	roquotou	
	RINK FUND								
	Revenues								
	Function:	Dont. 00							
		Dept: 00							
cct Class: CONC CONCESSIONS 00605.00 Iceland Concessions	3		44,625	42,300	42,300	35,911	46,627	54,500	54,5
		CONCESSIONS	44,625	42,300	42,300	35,911	46,627	54,500	54,5
Acct Class: INT INTEREST		0011020010110	11,020	12,000	12,000	00,011	10,021	0 1,000	0.,0
00099.00 Interest Income			32	0	0	58	23		
		INTEREST INCOME	32	0	0	58	23	0	
cct Class: LEAS LEASE INCOME 00046.00 Lease Income			0	0	0	0	0		
COOTO.OU ECASO INCOMO		LEASE INCOME	0	0	0	- 0	0	0	
acct Class: MISC		ELFICE INCOME	· ·	v	v	Ū	v	v	
00003.00 Miscellaneous Revenue			243	0	0	217	289		
00008.00 Cash over/short			0	0	0	0	0		
00010.00 Transfer from fund			0	0	0	0	0		
00013.00 Vending			0	0	0	0	0		
00718.00 Contributed Capital			331,997	0	0	0	0	0.700	0.5
00719.00 Pro Shop		MOSELLANEOUS	2,825	2,400	2,400	2,628	3,500	2,700	2,7
ant Classe DENII DENITAL		MISCELLANEOUS	335,065	2,400	2,400	2,845	3,789	2,700	2,7
cct Class: RENI RENTAL 00014.00 Meeting Room Rental			425	200	200	50	67	200	2
00019.00 Locker Rental			1,571	1,625	1,625	2,082	2,643	1,950	1,9
00020.00 Skate Rental			22,420	28,100	28,100	14,319	22,000	28,100	28,
00021.00 Ice Rental			250,420	202,000	202,000	133,042	190,000	200,000	200,
00025.00 Outdoor Ice Rentals			36,044	66,000	66,000	54,182	69,576	66,000	66,
		RENTAL INCOME	310,880	297,925	297,925	203,675	284,286	296,250	296.
cct Class: SKAS SKATE 00032.00 Skate Sharpener			2,541	2,808	2,808	2,301	2,992	2,808	2,8
50052.00 Skale Sharpener		CVATE CHADDENED	2,541	2,808	2,808	2,301	2,992	2,808	2,
cct Class: SPEV SPECIAL		SKATE SHARPENER	2,341	2,000	2,000	2,301	2,992	2,000	2,0
00070.00 Special Events			31,736	2,400	2,400	20,321	25,609	25,000	25,0
		SPECIAL EVENTS	31,736	2,400	2,400	20,321	25,609	25,000	25,0
		Dept: 00	724,879	347,833	347,833	265,111	363,326	381,258	381,
		Dept: 80 SKATING							
	French 02	DEPARTMENT							
	Fund: 03 - Revenues								
	Function:	Death OO CIVATING							
cct Class: SKRE SKATING		Dept: 80 SKATING							
00029.00 Public Skating			41,157	47,500	47,500	25,758	42,000	47,500	47,
00030.00 Skate Passes			3,601	5,250	5,250	2,843	3,285	3,750	3,
00031.00 Ice Rink Birthday Parties			16,717	11,880	11,880	9,810	12,233	10,692	10,
			168,034	164,400	164,400	188,292	195,000	197,400	197,
Ť					35,000	17,292	17,292	20,210	20,
00403.00 Summer Figure Camp			23,036	35,000	40.000	FF 007	00.400		00
00403.00 Summer Figure Camp 00404.00 Patch & Freestyle			62,849	48,000	48,000	55,097	69,136	66,000	
00403.00 Summer Figure Camp 00404.00 Patch & Freestyle 00405.00 Ice Show			62,849 22,157	48,000 24,700	24,700	25,433	25,433	24,700	24,
00403.00 Summer Figure Camp 00404.00 Patch & Freestyle 00405.00 Ice Show 00406.00 Competition			62,849 22,157 11,489	48,000 24,700 22,500	24,700 22,500	25,433 10,270	25,433 13,693	24,700 12,000	66, 24, 12,
00403.00 Summer Figure Camp 00404.00 Patch & Freestyle 00405.00 Ice Show 00406.00 Competition		SKATING PROGRAM	62,849 22,157 11,489 23,773	48,000 24,700 22,500 16,150	24,700 22,500 16,150	25,433 10,270 13,295	25,433 13,693 10,787	24,700 12,000 14,380	24, 12, 14,
0403.00 Summer Figure Camp 0404.00 Patch & Freestyle 0405.00 Ice Show 0406.00 Competition		SKATING PROGRAM SKATING	62,849 22,157 11,489 23,773 372,813	48,000 24,700 22,500 16,150 375,380	24,700 22,500 16,150 375,380	25,433 10,270 13,295 348,090	25,433 13,693 10,787 388,859	24,700 12,000 14,380 396.632	24, 12, 14, 396,
0403.00 Summer Figure Camp 0404.00 Patch & Freestyle 0405.00 Ice Show 0406.00 Competition		SKATING	62,849 22,157 11,489 23,773	48,000 24,700 22,500 16,150	24,700 22,500 16,150	25,433 10,270 13,295	25,433 13,693 10,787	24,700 12,000 14,380	24, 12, 14,
0403.00 Summer Figure Camp 0404.00 Patch & Freestyle 0405.00 Ice Show 0406.00 Competition			62,849 22,157 11,489 23,773 372,813	48,000 24,700 22,500 16,150 375,380	24,700 22,500 16,150 375,380	25,433 10,270 13,295 348,090	25,433 13,693 10,787 388,859	24,700 12,000 14,380 396.632	24, 12, 14, 396,
00403.00 Summer Figure Camp 00404.00 Patch & Freestyle 00405.00 Ice Show 00406.00 Competition 00407.00 Synchronized Skating		SKATING Dept: 90 HOCKEY	62,849 22,157 11,489 23,773 372,813 372,813	48,000 24,700 22,500 16,150 375,380 375,380	24,700 22,500 16,150 375,380 375,380	25,433 10,270 13,295 348,090 348,090	25,433 13,693 10,787 388.859 388,859	24,700 12,000 14,380 396,632 396,632	24; 12,1 14; 396,1
10403.00 Summer Figure Camp 10404.00 Patch & Freestyle 10405.00 Ice Show 10406.00 Competition 10407.00 Synchronized Skating 10407.00 Synchronized Skating 10407.00 House League		SKATING Dept: 90 HOCKEY	62,849 22,157 11,489 23,773 372,813 372,813	48,000 24,700 22,500 16,150 375,380 375,380	24,700 22,500 16,150 375,380 375,380	25,433 10,270 13,295 348,090 348,090	25,433 13,693 10,787 388,859 388,859	24,700 12,000 14,380 396,632 396,632	24, 12, 14, 396, 396,
10403.00 Summer Figure Camp 10404.00 Patch & Freestyle 10405.00 Ice Show 10406.00 Competition 10407.00 Synchronized Skating 10		SKATING Dept: 90 HOCKEY	62,849 22,157 11,489 23,773 372,813 372,813	48,000 24,700 22,500 16,150 375,380 375,380 156,000 10,000	24,700 22,500 16,150 375,380 375,380 156,000 10,000	25,433 10,270 13,295 348,090 348,090	25,433 13,693 10,787 388,859 388,859 160,000 0	24,700 12,000 14,380 396,632 396,632 159,000 10,000	24, 12, 14, 396, 396,
20403.00 Summer Figure Camp 20404.00 Patch & Freestyle 20405.00 Ice Show 20406.00 Competition 20407.00 Synchronized Skating 20501.00 House League 20502.00 Adult League 20503.00 Spring Hockey		SKATING Dept: 90 HOCKEY	62,849 22,157 11,489 23,773 372,813 372,813 173,411 0 76,875	48,000 24,700 22,500 16,150 375,380 375,380 156,000 10,000 62,712	24,700 22,500 16,150 375,380 375,380 156,000 10,000 62,712	25,433 10,270 13,295 348,090 348,090 164,411 0 72,890	25,433 13,693 10,787 388,859 388,859 160,000 0 72,890	24,700 12,000 14,380 396,632 396,632 159,000 10,000 70,772	24, 12, 14, 396, 396, 159, 10, 70,
20403.00 Summer Figure Camp 20404.00 Patch & Freestyle 20405.00 Ice Show 20406.00 Competition 20407.00 Synchronized Skating 20ct Class: HPRE HOCKEY 20501.00 House League 20502.00 Adult League 20503.00 Spring Hockey 20504.00 Hockey Clinic		SKATING Dept: 90 HOCKEY	62,849 22,157 11,489 23,773 372,813 372,813 173,411 0 76,875 8,899	48,000 24,700 22,500 16,150 375,380 375,380 156,000 10,000 62,712 11,950	24,700 22,500 16,150 375,380 375,380 156,000 10,000 62,712 11,950	25,433 10,270 13,295 348,090 348,090 164,411 0 72,890 5,234	25,433 13,693 10,787 388,859 388,859 160,000 0 72,890 6,978	24,700 12,000 14,380 396,632 396,632 159,000 10,000 70,772 6,160	24, 12, 14, 396, 396, 159, 10, 70, 6,
20403.00 Summer Figure Camp 20404.00 Patch & Freestyle 20405.00 Ice Show 20406.00 Competition 20407.00 Synchronized Skating 20ct Class: HPRE HOCKEY 20501.00 House League 20503.00 Spring Hockey 20504.00 Hockey Clinic 20505.00 Tournament		SKATING Dept: 90 HOCKEY	62,849 22,157 11,489 23,773 372,813 372,813 173,411 0 76,875 8,899 16,500	48,000 24,700 22,500 16,150 375,380 375,380 156,000 10,000 62,712 11,950 19,200	24,700 22,500 16,150 375,380 375,380 156,000 10,000 62,712 11,950 19,200	25,433 10,270 13,295 348,090 348,090 164,411 0 72,890 5,234 4,195	25,433 13,693 10,787 388,859 388,859 160,000 0 72,890 6,978 18,000	24,700 12,000 14,380 396,632 396,632 159,000 10,000 70,772 6,160 22,200	24, 12, 14, 396, 396, 159, 10, 70, 6,
200403.00 Summer Figure Camp 200404.00 Patch & Freestyle 200405.00 Ice Show 200406.00 Competition 200407.00 Synchronized Skating 200407.00 House League 200502.00 Adult League 200503.00 Spring Hockey 200504.00 Hockey Clinic 200505.00 Tournament 200506.00 Summer House League		SKATING Dept: 90 HOCKEY	62,849 22,157 11,489 23,773 372,813 372,813 173,411 0 76,875 8,899 16,500 7,919	48,000 24,700 22,500 16,150 375,380 375,380 156,000 10,000 62,712 11,950 19,200 9,750	24,700 22,500 16,150 375,380 375,380 156,000 10,000 62,712 11,950 19,200 9,750	25,433 10,270 13,295 348,090 348,090 164,411 0 72,890 5,234 4,195 7,517	25,433 13,693 10,787 388,859 388,859 160,000 0 72,890 6,978 18,000 7,517	24,700 12,000 14,380 396,632 396,632 159,000 10,000 70,772 6,160 22,200 9,750	24, 12, 14, 396, 396, 159, 10, 70, 6, 16, 9,
00401.00 Skating School 00403.00 Summer Figure Camp 00404.00 Patch & Freestyle 00405.00 Ice Show 00406.00 Competition 00407.00 Synchronized Skating cct Class: HPRE HOCKEY 00501.00 House League 00502.00 Adult League 00503.00 Spring Hockey 00504.00 Hockey Clinic 00505.00 Tournament 00506.00 Summer House League 00507.00 Hockey Learn to Skate		SKATING Dept: 90 HOCKEY	62,849 22,157 11,489 23,773 372,813 372,813 173,411 0 76,875 8,899 16,500 7,919 68,617	48,000 24,700 22,500 16,150 375,380 375,380 156,000 10,000 62,712 11,950 19,200 9,750 71,400	24,700 22,500 16,150 375,380 375,380 156,000 10,000 62,712 11,950 19,200 9,750 71,400	25,433 10,270 13,295 348,090 348,090 164,411 0 72,890 5,234 4,195 7,517 65,918	25,433 13,693 10,787 388,859 388,859 160,000 0 72,890 6,978 18,000 7,517 83,166	24,700 12,000 14,380 396,632 396,632 159,000 10,000 70,772 6,160 22,200 9,750 78,996	24, 12, 14, 396, 396, 159, 10, 70, 6, 16, 9, 78,
200403.00 Summer Figure Camp 200404.00 Patch & Freestyle 200405.00 Ice Show 200406.00 Competition 200407.00 Synchronized Skating 200407.00 House League 200502.00 Adult League 200503.00 Spring Hockey 200504.00 Hockey Clinic 200505.00 Tournament 200506.00 Summer House League		SKATING Dept: 90 HOCKEY	62,849 22,157 11,489 23,773 372,813 372,813 173,411 0 76,875 8,899 16,500 7,919	48,000 24,700 22,500 16,150 375,380 375,380 156,000 10,000 62,712 11,950 19,200 9,750	24,700 22,500 16,150 375,380 375,380 156,000 10,000 62,712 11,950 19,200 9,750	25,433 10,270 13,295 348,090 348,090 164,411 0 72,890 5,234 4,195 7,517	25,433 13,693 10,787 388,859 388,859 160,000 0 72,890 6,978 18,000 7,517	24,700 12,000 14,380 396,632 396,632 159,000 10,000 70,772 6,160 22,200 9,750	24, 12, 14, 396, 396, 159, 10, 70, 6, 16, 9,

		Prior		Curre	nt Year		(6)	(7)
		Year	Original	Amended	Actual Thru	Estimated	101	***
Month: 10/31/2016		Actual	Budget	Budget	October	Total	Requested	Recommended
400512.00 Hockey All Star Clinic		2,287	3,000	3,000	2,622	3,495	3,000	3,000
400514.00 Girls Hockey		0	0	0	0	0		
	HOCKEY PROGRAM	404,981	405,092	405,092	372,308	407,894	423,574	417,374
	HOCKEY	404,981	405,092	405,092	372,308	407,894	423,574	417,374
	Function:	1,502,673	1,128,305	1,128,305	985,509	1,160,079	1,201,464	1,195,264
	Total Revenues	1,502,673	1,128,305	1,128,305	985,509	1,160,079	1,201,464	1,195,264

ICE RINK FUND EXPENSES BY DEPT

\$922,836



			Prior		Currer			(6)	(7)
Month: 10/31/2016			Year Actual	Original Budget	Amended Budget	Actual Thru October	Estimated Total	Requested	Recommended
	Expenditures Function:							·	
	i uncuon.	Dept: 10 GENERAL ADMINISTRATION							
Acct Class: ADMI 500009.00 Safety			821	1,140	1,140	635	846	1,220	1,22
500020.00 Salety 500020.00 Postage			153	1,140	1,140	0	0	240	1,22
500021.00 Printing			55	310	310	0	0	300	30
Fund	: 03 -								
	Expenditures Function:	Dept: 10 GENERAL							
Acct Class: ADMI		Dept. 10 OLNEIVAL							
500022.00 Dues and Memberships			501	849	849	521	695	849	84
500023.00 Travel Expense			0	0	0	0	0		
500024.00 Conference Expense			0	0	0	0	0	840	84
500025.00 Seminar Expense			0	720	720	0	0		
500026.00 Lodging Expense			0	0	0	0	0		
500028.00 Special Services			0	0	0	0	0	40.000	40.00
500029.00 Equipment			9,873	20,950	20,950	3,396	20,000	12,300	12,30
500030.00 Minor Equipment/Parts			795	1,200	1,200	351	468	1,200	1,20
500031.00 Office Expense 500033.00 Human Resources			2,043 0	2,000	2,000 0	1,823	2,178	2,400	2,40
500034.00 Monthly Expenses				10,000	10,000	0 4,823	10,000	12,000	12,00
500034.00 Monthly Expenses 500036.00 Office Furniture			11,604 699	10,000 0	10,000	4,023	10,000 0	12,000	12,00
500041.00 Advertising			450	200	200	0	0	200	20
500041.00 Advertising 500043.00 Transfer to other funds			262,000	117,078	117,078	0	0	282,228	272,42
500044.00 Reference Materials			0	0	0	0	0	202,220	212,72
500045.00 Uniforms & Clothing			1,879	2,250	2,250	269	2,200	1,650	1,65
500065.00 Depreciation Expense			59,111	0	0	0	0	1,000	1,00
500605.00 Iceland Concessions			46,990	17,500	17,500	37,608	47,966	42,500	42,50
		ADMINISTRATION	396,974	174,341	174,341	49,426	84,353	357,927	348,12
		EXPENSES	000,014	114,041	117,071	40,420	04,000	001,021	040,12
Acct Class: CSTG COST OF									
500606.00 Pro Shop			3,107	1,200	1,200	1,741	2,321	1,700	1,70
		COST OF GOODS	3,107	1,200	1,200	1,741	2,321	1,700	1,70
Acct Class: INSU INSURANCE 500096.00 Vision Insurance			000	4.000	1.000	4.045	700	000	0.0
			892	1,068	1,068	1,015	789	868	86
500097.00 Health Insurance 500098.00 Dental Insurance			46,286	57,453	57,453	45,975	47,532 3,353	52,458 3,688	52,45 3,68
500099.00 Life Insurance			3,890 217	4,104 192	4,104 192	3,846 203	252	277	27
500055.00 Life insulance		INSURANCE EXPENSE	51,285	62,817	62,817	51,039	51,926	57,291	57,29
Acct Class: PAYR PAYROLL		INSURANCE EXPENSE	31,203	02,017	02,017	31,039	31,320	31,291	51,25
500001.00 Regular Salaries			132,291	161,952	161,952	114,388	148,705	180,669	180,66
500002.00 Part time Salaries			96,291	90,720	90,720	80,922	103,371	120,984	120,98
500003.00 Overtime			0	0	0	0	0		
500004.00 Vacation			8,963	0	0	7,988	10,651		
500005.00 Sick Pay			2,202	0	0	1,051	963		
500006.00 Temporary/Seasonal Pay			0	0	0	0	0		
500007.00 Holiday			4,756	0	0	3,179	4,239		
Fund	: 03 - Expenditures Function:								
		Dept: 10 GENERAL							
Acct Class: PAYR PAYROLL 500007.01 Personal Time			1,478	0	0	1,123	1,498		
		PAYROLL EXPENSES	245,981	252,672	252,672	208,651	269,427	301,653	301,65
Acct Class: SPEV SPECIAL		I ATHOLL LAFLINGES	240,301	ZJZ,01 Z	232,012	200,001	203,421	301,000	301,03
500070.00 Special Events			24,130	600	600	3,710	20,000	20,000	20,00
		SPECIAL EVENTS	24,130	600	600	3,710	20,000	20,000	20,00



PARK SERVICES DEPARTMENT

The Park Services Department is made up of 9 full-time employees and 1 full time secretary. In the months of May through August the Park Services Department hires and additional 15 part time summer staff.

Duties and responsibilities for the department vary depending on the time of the year. During the months of March and April the pools are cleaned and pumps are serviced in preparation for the opening day in May. Other areas that are addressed within these months are the aeration, over seeding and fertilization of all ball fields, cleaning of all landscape beds, and preparation of the Districts annual flower planting. Mowing operations begin in April and end in November depending on weather conditions.

During the months of November through February the department maintains and repairs all equipment, repairs picnic tables, and identification signs. Snow removal becomes one of the major responsibilities during the winter. All sidewalks, parking lots, and walkways are cleared of snow and salted for the safe use by our patrons.

The Park Services Department stays current on all current recommendations of PDRMA and also attends various safety seminars. All playground equipment is routinely checked for safety and appearance.

The Niles Park District fleet currently is at 20 vehicles ranging from automobiles, pick up trucks, vans, and dump trucks. The fleet is monitored and repaired by the equipment foreman who is responsible for the upkeep and daily maintenance of all vehicles.

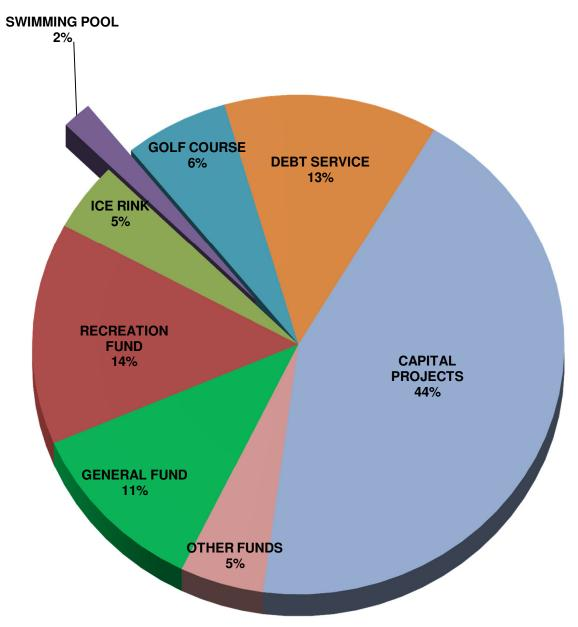
		Prior		Curra	nt Year		(6)	(7)
		Year	Original	Amended	Actual Thru	Estimated	(6)	(7)
Month: 10/31/2016		Actual	Budget	Budget	October	Total	Requested	Recommended
	Dept: 40 MAINTENANCE DEPARTMENT							
Acct Class: MAIN MAINTENANCE 500049.00 Fuel (gas & diesel)		7,641	6,000	6,000	4,900	6,533	6,000	6,000
500049.01 Special Services		3,431	4,086	4,086	3,567	4,663	4,086	4,086
500049.02 Equipment		0	0	0	0	0		
500050.00 Automotive Vehicle		0	0	0	0	0		
500052.00 Facility Cleaning		3,502	3,884	3,884	4,223	4,364	4,500	4,500
500053.00 Sanitation Service by		2,958	3,720	3,720	2,573	3,431	4,291	4,291
500054.00 Equipment Maintenance		4,186	3,000	3,000	1,676	4,000	5,000	5,000
500055.00 Materials/Supplies		4,116	7,500	7,500	2,627	3,503	7,500	7,500
500056.00 Land & Building		0	0	0	0	0		
500057.00 Maint of Buildings		23,012	16,800	16,800	19,071	24,662	20,000	20,000
	MAINTENANCE EXPENSES	48,846	44,990	44,990	38,637	51,156	51,377	51,377
Acct Class: UTIL UTILITIES 500058.00 Gas Services (Heating)		20,998	30,000	30,000	11,316	14,584	20,000	20,000
500059.00 Electric Service		128,035	129,996	129,996	100,662	125,000	135,000	135,000
500060.00 Water Service		15,851	12,000	12,000	13,327	18,849	19,792	19,792
500061.00 Telephone Service		12,418	12,000	12,000	11,066	13,021	13,672	13,672
	UTILITIES	177,302	183,996	183,996	136,371	171,454	188,464	188,464
	MAINTENANCE	226,148	228,986	228,986	175,008	222,610	239,841	239,841

		Prior		Current Ye				(7)
Month: 10/31/2016		Year Actual	Original Budget	Amended	Actual Thru October	Estimated Total	(6) Requested	Recommended
WORITH: 10/31/2016	Dept: 80 SKATING	Actual	Budget	Budget	October	Iotai	Requested	Recommended
	DEPARTMENT							
acct Class: ADMI		0	•	0	•	0		
00009.00 Safety		0	0	0	0	0		
10020.00 Postage 10021.00 Printing		795	920	920	305	407	800	80
0024.00 Conference Expense		1,320	920 865	865	-158	200	865	86
0029.00 Equipment		365	400	400	-130	0	400	40
0031.00 Office Expense		135	200	200	160	214	200	20
0036.00 Office Furniture		299	0	0	0	0	200	20
0041.00 Advertising		35	200	200	0	0	200	20
0044.00 Reference Materials		195	0	0	0	0	200	20
Fund: 03 -		190	U	U	U	U		
Expenditures								
Function:	Dept: 80 SKATING							
cct Class: ADMI	Dept. ou Skating							
0045.00 Uniforms & Clothing		685	900	900	0	900	1,000	1,00
	ADMINISTRATION	3,829	3,485	3,485	307	1,721	3,465	3,46
ct Class: INSU INSURANCE		1.404	0	0	٥	0		
1097.00 Health Insurance		1,424 0	0	0	0	0		
0098.00 Dental Insurance 0099.00 Life Insurance		0	0	0	0	0		
5099.00 Life insurance	NOUBANGE EVEENOE							
ALOUS PAYD DAYDOLL	INSURANCE EXPENSE	1,424	0	0	0	0	0	
ct Class: PAYR PAYROLL 0001.00 Regular Salaries		0	0	0	0	0		
0002.00 Part time Salaries		34,046	50,530	50,530	32,254	40,787	45,000	45,00
0003.00 Overtime		0	0	0	0	0		
0004.00 Vacation		0	0	0	0	0		
0005.00 Sick Pay		0	0	0	0	0		
0006.00 Temporary/Seasonal Pay		0	0	0	0	0		
0007.00 Holiday		0	0	0	0	0		
0007.01 Personal Time		0	0	0	0	0		
	PAYROLL EXPENSES	34,046	50,530	50,530	32,254	40,787	45,000	45,00
cct Class: SPEX_SKATING								
0401.00 Skating School		36,440	39,300	39,300	27,825	35,777	43,152	43,15
0402.00 Skating School		5,723	6,240	6,240	5,423	6,864	7,000	7,00
0403.00 Summer Figure Camp		4,817	11,075	11,075	2,072	2,763	3,521	7,12
0405.00 Ice Show		13,785	13,992	13,992	15,489	15,489	14,992	14,99
0406.00 Competition		3,667	5,410	5,410	3,543	4,724	4,410	4,41
0407.00 Synchronized Skating		9,591	6,696	6,696	3,887	4,957	5,679	5,67
0431.00 Ice Rink Birthday Parties		0	0	0	0	0		
0508.00 Public Skate		7,129	8,069	8,069	4,798	6,178	8,069	8,06
	SKATING PROGRAM	81,152	90,782	90,782	63,037	76,752	86,823	90,42
	SKATING	120,451	144,797	144,797	95,598	119,260	135,288	138,88

		Prior		Currer			(6)	(7) Recommended
Month: 10/31/2016		Year Actual	Original	Amended	Actual Thru October	Estimated Total		
MONUI. 10/31/2010	Dept: 90 HOCKEY	Actual	Budget	Budget	October	IOIdi	Requested	Recommended
	DEPARTMENT							
Acct Class: ADMI		٥	0	0	60	00		
500020.00 Postage		0	0	0	60	80	200	0.0
500021.00 Printing		843	920	920	551	713	680	68
500022.00 Dues and Memberships		0	0	0	0	0	0.000	0.00
500029.00 Equipment		1,080	2,200	2,200	1,458	1,731	2,200	2,20
500031.00 Office Expense		96	120	120	19	25	120	12
500044.00 Reference Materials		0	0	0	0	0		-
500045.00 Uniforms & Clothing		0	600	600	0	0	650	65
Fund: 03 - Expe	nditures							
Fund	tion:							
	Dept: 90 HOCKEY		0.040	0.040		0.510	0.050	
	ADMINISTRATION	2,019	3,840	3,840	2,088	2,549	3,650	3,65
Acct Class: HPEX_HOCKEY 500501.00 House League		24,613	33,404	33,404	17,050	22,544	28,483	28,48
500502.00 Adult League		0	2,775	2,775	0	0	2,775	2,77
500503.00 Spring Hockey		14,546	15,780	15,780	14,554	14,554	15,780	15,78
500504.00 Hockey Clinic		544	1,200	1,200	594	705	540	54
500505.00 Tournament		6,293	9,714	9,714	467	6,300	6,714	6,71
		754	2,500	2,500	566	566	2,500	2,50
500506.00 Summer House League								
500507.00 Hockey Learn to Skate		11,049	13,080	13,080	9,627	12,130	14,280	14,28
500509.00 6 Stars Hockey Summer		6,323	12,492	12,492	8,975	8,975	12,492	12,49
500510.00 Open Hockey		121	880	880	167	222	280	28
500511.00 High School Hockey		0	0	0	0	0		
500512.00 Hockey All Star Clinic		0	270	270	0	0	270	27
500513.00 Adult Hockey Clinic		0	0	0	0	0		
500514.00 Girls Hockey		0	0	0	0	0		
	HOCKEY PROGRAM	64,243	92,095	92,095	52,000	65,996	84,114	84,11
Acct Class: INSU INSURANCE		0	٥	0	0	•		
500097.00 Health Insurance		0	0	0	0	0		
500098.00 Dental Insurance		0	0	0	0	0		
500099.00 Life Insurance		0	0	0	0	0		
	INSURANCE EXPENSE	0	0	0	0	0	0	
Acct Class: PAYR PAYROLL		0	0	0	0	0		
500001.00 Regular Salaries 500002.00 Part time Salaries		7,225	0	0	0	0		
		0	0	0	0	0		
500003.00 Overtime			0	0		_		
500004.00 Vacation		0	0	0	0	0		
500005.00 Sick Pay		0	0	0	0	0		
500006.00 Temporary/Seasonal Pay		0	0	0	0	0		
500007.00 Holiday		0	0	0	0	0		
500007.01 Personal Time		0	0	0	0	0		
	PAYROLL EXPENSES	7,225	0	0	0	0	0	
Acct Class: UTIL UTILITIES 500061.00 Telephone Service		90	0	0	70	94		
SOURCE TO THE PROPERTY OF THE SERVICE	UTP TOO				70			
	UTILITIES	90	0	0	70	94	0	
	HOCKEY	73,577	95,935	95,935	54,158	68,639	87,764	87.76
	Function:	1,141,653	961,348	961,348	639,331	838,536	1,201,464	1,195,26
Fund: 03 -	T.4.15	4444.050	001.010	004.040	000 004	000 506	4.004.404	1 105 00
	Total Expenditures	1,141,653	961,348	961,348	639,331	838,536	1,201,464	1,195,26
	IOE DINIVERNO	264.000	400.057	400.057	246 470	204 542	0	
	ICE RINK FUND	361,020	166,957	166,957	346,178	321,543	U	

SWIMMING POOL FUND EXPENSES

\$374,760





AQUATICS DEPARTMENT

The Niles Park District Aquatics Program is based upon providing the community with instructional and fun classes, well-maintained facilities, a professional and knowledgeable staff; and above all, a safe experience.

Parents can introduce their newborns to the water environment in Aqua Tots and Parents. Preschool Swim then allows the 3-5 year olds to become an active and social participant in a group setting. For further progression, Levels 1-7 acclimates the swimmer to independent floatation, culminating with refinement of the four major swim strokes. Participant to instructor ratios will be lowered to 5:1 to deliver more personal attention and quicker results.

We also offer an Adult Learn to Swim Program as well as Private Lessons catering to those who prefer 1:1 instruction and a Swim and Trim class for those wanting to stay fit and cool. In all, the NPD offers swim instruction everyday with approximately 1000 participants throughout the summer.

As for open swim, Oasis Waterpark is expected to attract over 50,000 visitors during the 2011 season. Memorial Day through Labor Day, the aquatic staff will be dedicated to maximize the hours available to swim. Swimmers will be greeted by courteous cashiers and deck attendants, be kept safe in the hands of over 55 lifeguards certified through Starfish and Associates, and supervised by managers hired for their maturity, leadership qualities as well as organizational and communicative abilities.

FY 2017 Budget



SWIMMING POOL FUND(04)

	2017	20	16	2015
	Budget	Budget	Projected	Actual
Revenues:	\$375,000	\$375,200	\$376,078	\$316,500
Expenses:	\$374,760	\$374,318	\$380,846	\$353,306
Revenues Less Expenses:	\$240	\$882	(\$4,768)	(\$36,806)
Transfers (to)/from other Funds:	\$0	\$0	\$0	\$0
Opening Fund Balance:	\$1,726,077	\$1,712,649	\$1,730,845	\$1,767,651
Ending Fund Balance:	\$1,726,317	\$1,713,531	\$1,726,077	\$1,730,845

	Prior		Curre		(6)	(7)	
	Year	Original	Amended	Actual Thru	Estimated		
Month: 10/31/2016	Actual	Budget	Budget	October	Total	Requested	Recommended

Fund: 04 - SWIMMING POOL FUND

Revenues

	Function:								
		Dept: 00							
Acct Class: CONC CONCESSIONS									
400603.00 Pool Concessions			52,100	50,200	50,200	63,092	63,092	60,000	60,000
		CONCESSIONS	52,100	50,200	50,200	63,092	63,092	60,000	60,000
Acct Class: DAAD DAILY			170 517	400.000	400.000	044.400	044.400	000 000	202.222
400044.00 Oasis Daily Admissions			178,517	190,000	190,000	211,499	211,499	200,000	200,000
		DAILY ADMISSIONS	178,517	190,000	190,000	211,499	211,499	200,000	200,000
Acct Class: INT INTEREST 400099.00 Interest Income			5	0	0	11	4		
40000.00 Interest moone		INTEREST INCOME	5	0	0	11	4		0
Acct Class: MISC		INTEREST INCOME	5	U	U	- 11	4	U	U
400003.00 Miscellaneous Revenue			405	0	0	47	63		
400008.00 Cash over/short			0	0	0	0	0		
400010.00 Transfer from fund			0	0	0	0	0		
400013.00 Vending			0	0	0	0	0		
400039.00 Pool Birthday Parties			15,491	15,000	15,000	18,625	18,625	15,000	15,000
400041.00 PDRMA Audit			0	0	0	0	0		
		MISCELLANEOUS	15,896	15,000	15,000	18,672	18,688	15,000	15,000
Acct Class: RENI RENTAL									
400019.00 Locker Rental			780	1,000	1,000	817	817	1,000	1,000
		RENTAL INCOME	780	1,000	1,000	817	817	1,000	1,000
Acct Class: SEAP SEASON									
400043.00 Pool Season Passes			49,136	100,000	100,000	63,586	63,586	80,000	80,000
		SEASON PASSES	49,136	100,000	100,000	63,586	63,586	80,000	80,000
Acct Class: SWPR SWIMMING 400600.00 Private Swim Lessons			6,472	4,000	4,000	3.682	3,682	4,000	4,000
400601.00 Learn to Swim			13,594	15,000	15,000	14,710	14,710	15,000	15,000
400001.00 Learn to Swiiii		SWIMMING PROGRAM	20,066	19,000	19,000	18,392	18,392	19,000	19,000
Acct Class: TRAN TRANSFER		SWIMMING PROGRAM	20,000	19,000	19,000	10,392	10,392	19,000	19,000
400047.00 Transfer from other funds			0	0	0	0	0		
		TRANSFER FROM	0	0	0	0	0	0	0
		Dept: 00	316,500	375,200	375,200	376,069	376,078	375,000	375,000
		Function:	316,500	375,200	375,200	376,069	376,078	375,000	375,000
Fund: 0	04 -	· unough	010,000	010,200	010,200	0,000	010,010	010,000	010,000
		Total Revenues	316,500	375,200	375,200	376,069	376,078	375,000	375,000

			Prior		Curre	nt Year		(6)	(7)
Mary Hr. 40/04/0040			Year	Original	Amended	Actual Thru	Estimated		
Month: 10/31/2016	Expenditures		Actual	Budget	Budget	October	Total	Requested	Recommended
	unction:								
		Dept: 10 GENERAL							
		ADMINISTRATION							
Acct Class: ADMI									
500009.00 Safety			539	500	500	0	0	500	50
500020.00 Postage			430	0	0	0	0		
500021.00 Printing			0	0	0	0	0		
500022.00 Dues and Memberships			0	500	500	0	0	500	50
500027.00 Training			6,758	7,000	7,000	6,860	6,860	7,000	7,00
500028.00 Special Services			0	0	0	0	0		
500029.00 Equipment			1,177	3,200	3,200	1,891	2,500	3,725	3,72
500030.00 Minor Equipment/Parts			0	500	500	556	742	500	50
500031.00 Office Expense			240	600	600	210	280	600	60
500034.00 Monthly Expenses			2,470	0	0	0	0		
500039.00 Pool Birthday Parties			6,821	7,000	7,000	5,862	5,862	7,000	7,00
500041.00 Advertising			0	0	0	0	0		
500043.00 Transfer to other funds			0	0	0	0	0		
500044.00 Reference Materials			0	0	0	0	0		
500045.00 Uniforms & Clothing			3,387	6,000	6,000	3,570	3,570	4,000	4,00
500048.00 Lifeguard Safety Audits			0	0	0	0	0		
500065.00 Depreciation Expense			10,083	0	0	0	0		
		ADMINISTRATION	31,905	25,300	25,300	18,949	19,814	23,825	23,82
Acct Class: CONC CONCESSIONS			40.040	24.750	24.752	40,000	40,000	40.050	40.05
500603.00 Pool Concessions			40,010	34,750	34,750	46,863	46,863	40,050	40,05
		CONCESSIONS	40,010	34,750	34,750	46,863	46,863	40,050	40,05
Acct Class: INSU INSURANCE 500097.00 Health Insurance			0	0	0	0	0		
500098.00 Dental Insurance			0	0	0	0	0		
500099.00 Life Insurance			0	0	0	0	0		
		INSURANCE EXPENSE	0	0	0	- 0	0	0	
Acct Class: PAYR PAYROLL		MOOTO WOLLD'S ENGL	v	v	Ü	Ü	v	· ·	
500001.00 Regular Salaries			0	0	0	0	0		
500002.00 Part time Salaries			191,136	205,000	205,000	208,073	208,073	205,000	205,00
500003.00 Overtime			0	0	0	0	0		
500004.00 Vacation			0	0	0	0	0		
500005.00 Sick Pay			0	0	0	0	0		
500006.00 Temporary/Seasonal Pay			0	0	0	0	0		
500007.00 Holiday			0	0	0	0	0		
Fund: 04 -									
	xpenditures -unction:								
·	anotron.	Dept: 10 GENERAL							
		PAYROLL EXPENSES	191,136	205,000	205,000	208,073	208,073	205,000	205,00
Acct Class: SWPE SWIMMING									
500600.00 Private swim lessons			2,260	4,000	4,000	1,602	2,136	1,800	1,80
500601.00 Learn to Swim			10,562	10,000	10,000	9,695	12,926	10,000	10,00
		SWIMMING PROGRAM	12,822	14,000	14,000	11,297	15,062	11,800	11,80
		GENERAL	275,873	279,050	279,050	285,182	289,812	280,675	280,67



PARK SERVICES DEPARTMENT

The Park Services Department is made up of 9 full-time employees and 1 full time secretary. In the months of May through August the Park Services Department hires and additional 15 part time summer staff.

Duties and responsibilities for the department vary depending on the time of the year. During the months of March and April the pools are cleaned and pumps are serviced in preparation for the opening day in May. Other areas that are addressed within these months are the aeration, over seeding and fertilization of all ball fields, cleaning of all landscape beds, and preparation of the Districts annual flower planting. Mowing operations begin in April and end in November depending on weather conditions.

During the months of November through February the department maintains and repairs all equipment, repairs picnic tables, and identification signs. Snow removal becomes one of the major responsibilities during the winter. All sidewalks, parking lots, and walkways are cleared of snow and salted for the safe use by our patrons.

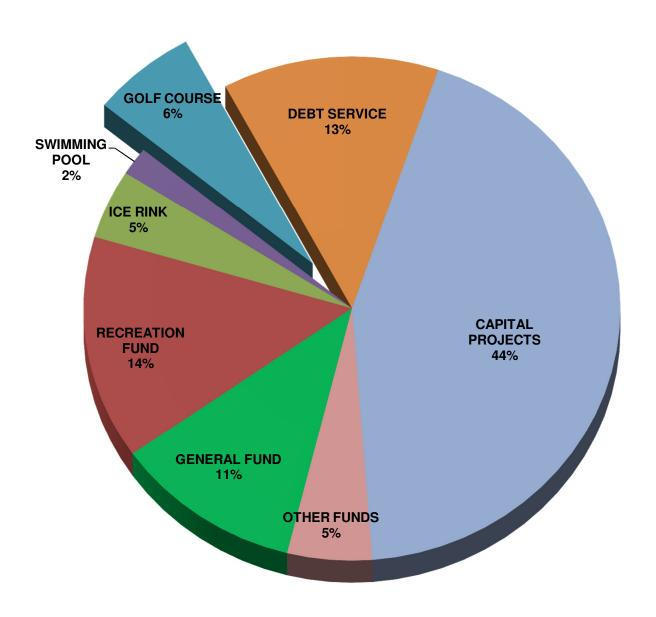
The Park Services Department stays current on all current recommendations of PDRMA and also attends various safety seminars. All playground equipment is routinely checked for safety and appearance.

The Niles Park District fleet currently is at 20 vehicles ranging from automobiles, pick up trucks, vans, and dump trucks. The fleet is monitored and repaired by the equipment foreman who is responsible for the upkeep and daily maintenance of all vehicles.

		Prior		Curre	nt Year		(6)	(7)
		Year	Original	Amended	Actual Thru	Estimated		
Month: 10/31/2016		Actual	Budget	Budget	October	Total	Requested	Recommended
	Dept: 40 MAINTENANCE DEPARTMENT							
Acct Class: MAIN MAINTENANCE 500049.01 Special Services		3,013	2,240	2,240	2,370	2,107	2,240	2,240
500049.02 Equipment		0	0	0	0	0		
500054.00 Equipment Maintenance		0	0	0	54	73		
500055.00 Materials/Supplies		20,318	20,328	20,328	15,103	20,137	20,328	20,328
500056.00 Land & Building		3,696	3,500	3,500	3,810	5,080	6,000	6,000
500057.00 Maint of Buildings		20,060	28,200	28,200	18,834	25,112	21,000	21,000
	MAINTENANCE	47,087	54,268	54,268	40,171	52,509	49,568	49,568
Acct Class: UTIL UTILITIES 500058.00 Gas Services (Heating)		5,893	15,000	15,000	3,204	3,604	7,500	7,500
500059.00 Electric Service		2,397	10,000	10,000	3,775	4,428	5,000	5,000
500060.00 Water Service		18,394	15,000	15,000	24,399	26,066	27,369	27,369
500061.00 Telephone Service		3,662	1,000	1,000	3,302	4,427	4,648	4,648
	UTILITIES	30,346	41,000	41,000	34,680	38,525	44,517	44,517
	MAINTENANCE	77,433	95,268	95,268	74,851	91,034	94,085	94,085
	Function:	353,306	374,318	374,318	360,033	380,846	374,760	374,760
	Total Expenditures	353,306	374,318	374,318	360,033	380,846	374,760	374,760
	SWIMMING POOL	-36,806	882	882	16,036	-4,768	240	240

GOLF FUND EXPENSES

\$1,307,403





TAM O'SHANTER GOLF COURSE

Tam O'Shanter Golf Course can be trace its history back to the famous Tam O'Shanter Country Club. In the 40's and 50's the club hosted many of the premier golf tournaments.

George S. May, owner of the original eighteen hole country club, paid tournament winner Bob Toski the sum of fifty thousand dollars for his victory in 1954. This was during the time when tournament winners were receiving between a thousand and two thousand dollars for their P.G.A victories.

A year earlier Lew Worsham's 104 yard eagle on the final hole of the tournament gave him a victory in the 1953 World Championship of golf. Worsham's nine iron shot remains one of the most famous shots in golf history to this day.

Today the Niles Park District owns and manages the Tam O'Shanter golf course, now a nine hole par 33 course that is known throughout the area for its country club type maintenance and superior guest service.

Over 40,000 rounds are played annually and the course hosts many leagues and charitable outings.



GOLF COURSE FUND(05)

	2017	20	116	2015
	Budget	Budget	Projected	Actual
Revenues:	\$828,924	\$814,374	\$769,259	\$788,769
Expenses:	\$1,307,403	\$849,849	\$796,780	\$755,342
Revenues Less Expenses:	(\$478,479)	(\$35,475)	(\$27,521)	\$33,427
Transfers (to)/from other Funds:	\$0	\$0	\$0	\$0
Opening Fund Balance:	\$5,225,552	\$5,253,612	\$5,253,073	\$5,219,646
Ending Fund Balance:	\$4,747,073	\$5,218,137	\$5,225,552	\$5,253,073

		Prior		Curre	ent Year		(6)	(7)	
Month: 10/31/2016			Year Actual	Original Budget	Amended Budget	Actual Thru October	Estimated Total	Requested	Recommended
	und: 05 - GO	LF	7.000	Daugot				Hoquotou	
	COURSE FUN								
	Revenues								
	Function:								
		Dept: 00							
Acct Class: GCFE GOLF COURSE									
400701.00 Weekend Resident			3,936	5,200	5,200	4,240	5,200	5,460	5,46
400702.00 Memberships 400703.00 Resident			66,261 2,329	62,400 2,800	62,400 2,800	1,845 3,263	250	2,625	2,62 4,41
400703.00 Resident 400704.00 Non Resident			2,329 75,968	75,600	75,600	3,203 68,941	4,200 75,600	4,410 79,380	79,38
400705.00 Twilight			5,355	4,500	4,500	3,828	5,500	6,250	6,250
400706.00 Fee Discount			0	0	0	-1,802	-2,269	-,	-,
400707.00 Leagues			111,277	110,000	110,000	118,014	120,000	120,750	120,750
Fun	nd: 05 -								
	Revenues Function:								
A 101 0055 0015 001005		Dept: 00							
Acct Class: GCFE GOLF COURSE 400709.00 Jr. Weekend/Holiday			7,113	6,875	6,875	6,250	7,000	7,875	7,87
400710.00 Outings			45,315	52,000	52,000	41,813	45,000	50,400	50,400
400711.00 Permanent Tee Times			6,476	6,500	6,500	11,703	11,703	11,150	11,150
400712.00 Juniors			10,332	8,400	8,400	6,731	7,000	9,450	9,450
400713.00 Senior Resident			5,901	5,775	5,775	4,421	5,474	6,065	6,06
400714.00 Senior Non Resident			51,617	52,500	52,500	59,445	59,610	70,500	70,500
400715.00 Non Resident			77,560	92,000	92,000	82,816	90,000	96,600	96,600
400716.00 Non Res Sr.			21,539	22,100	22,100	25,415	26,000	31,250	31,250
400717.00 Senior Res			3,054	2,500	2,500	2,838	3,000	3,285	3,28
		GOLF COURSE FEES	494,033	509,150	509,150	439,761	463,268	505,450	505,450
Acct Class: INT INTEREST 400099.00 Interest Income			2,711	5,000	5,000	4,218	5,000	5,000	5,000
		INTEREST INCOME	2,711	5,000	5,000	4,218	5,000	5,000	5,000
Acct Class: LEAS LEASE INCOME									
400046.00 Lease Income			77,136	81,924	81,924	59,588	79,450	81,924	81,92
		LEASE INCOME	77,136	81,924	81,924	59,588	79,450	81,924	81,924
Acct Class: MISC 400003.00 Miscellaneous Revenue			0	0	0	0	0		
400008.00 Cash over/short			0	0	0	0	0		
400010.00 Transfer from fund			0	0	0	0	0	478,479	478,479
400013.00 Vending			0	0	0	0	0		
v		MISCELLANEOUS	0	0	0	0	0	478,479	478,479
Acct Class: PROR PROGRAM									
400144.00 Junior Golf Program			57,810	59,000	59,000	64,229	65,034	68,000	68,000
400150.00 Golf Lessons			26,385	29,000	29,000	20,942	25,000	26,000	26,000
		PROGRAM REVENUE	84,195	88,000	88,000	85,171	90,034	94,000	94,000
Acct Class: PRSH PRO SHOP 400028.00 Pro Shop			5,909	6,000	6,000	4,695	6,083	5,700	5,700
		PRO SHOP	5,909	6,000	6,000	4,695	6,083	5,700	5,700
Acct Class: RENI RENTAL		1100101	0,500	0,000	0,000	4,000	0,000	0,700	0,70
400022.00 Pull Carts			7,868	8,100	8,100	6,834	8,824	8,100	8,100
400023.00 Gas Carts			115,697	115,000	115,000	110,870	115,000	127,500	127,500
400024.00 Club Rental			1,220	1,200	1,200	1,270	1,600	1,250	1,250
		RENTAL INCOME	124,785	124,300	124,300	118,974	125,424	136,850	136,850
		Dept: 00	788,769	814,374	814,374	712,407	769,259	1,307,403	1,307,403
		Function:	788,769	814,374	814,374	712,407	769.259	1,307,403	1,307,403
Fun	id: 05 -	Tatal Davis	700 700	044.074	044.074	740 407	700.050	1 207 100	4 007 10
		Total Revenues	788.769	814,374	814,374	712,407	769,259	1,307,403	1,307,403

			Prior		Curren		(6)		(7)
Month: 10/31/2016			Year Actual	Original Budget	Amended Budget	Actual Thru October	Estimated Total	Requested	Recommended
Ex	penditures		Actual	Duuget	Dauger	October	Total	Requesteu	Neconinienae
Fu	unction:	Dept: 10 GENERAL							
		ADMINISTRATION							
Acct Class: ADMI 500008.00 Supplies			4,817	5,000	5,000	2,301	4,800	5,000	5,00
500020.00 Postage			50	100	100	25	33	100	10
500021.00 Printing			1,664	1,600	1,600	564	752	1,800	1,8
500022.00 Dues and Memberships			110	110	110	110	147	110	1
500024.00 Conference Expense			0	300	300	0	0	400	4
500025.00 Seminar Expense			0	0	0	0	0		
500027.00 Training			0	0	0	0	0		
500028.00 Special Services			0	0	0	0	0		
500029.00 Equipment			449	1,500	1,500	1,128	0	1,500	1,50
500030.00 Minor Equipment/Parts			0	0	0	0	0		
500031.00 Office Expense			434	750	750	504	549	750	7:
500034.00 Monthly Expenses			8,367	8,400	8,400	197	8,000	8,400	8,40
500036.00 Office Furniture			0	0	0	0	0		
500037.00 Lease Payments			2,363	45,952	45,952	45,952	46,000	45,952	45,9
500041.00 Advertising			0	1,000	1,000	289	385	1,000	1,00
500043.00 Transfer to other funds			0	0	0	0	0	,	,-
500044.00 Reference Materials			0	0	0	0	0		
500045.00 Uniforms & Clothing			1,899	1,805	1,805	1,613	1,800	1,965	1,96
500065.00 Depreciation Expense			129,061	0	0	0	0	,,	.,•.
		ADMINISTRATION	149,214	66,517	66,517	52,683	62,466	66,977	66,9
Acct Class: INSU INSURANCE		ADMINIOTRATION	143,214	00,017	00,317	32,000	02,400	00,311	00,5
500096.00 Vision Insurance			343	348	348	286	343	377	37
500097.00 Health Insurance			14,560	17,124	17,124	12,293	15,611	17,207	17,20
500098.00 Dental Insurance			1,019	1,020	1,020	849	1,019	1,120	1,12
500099.00 Life Insurance			168	0	0	140	168	185	18
		INSURANCE EXPENSE	16,090	18,492	18,492	13,568	17,141	18,889	18,88
Acct Class: PAYR PAYROLL 500001.00 Regular Salaries			88,832	101,328	101,328	71,637	93,128	104,355	104,3
500002.00 Part time Salaries			74,042	72,500	72,500	63,736	72,500	76,000	76,00
500003.00 Overtime			74,042	72,500	72,300	03,730	0	70,000	70,00
500004.00 Vacation			5,400	0	0	3,993	5,325		
500005.00 Sick Pay			5,400	0	0	473	631		
500006.00 Temporary/Seasonal Pay			0	0	0	0	0		
500007.00 Holiday			3,732	0	0	1,859	2,479		
Fund: 05 -	xpenditures		3,132	v	U	1,039	2,419		
Fu	unction:	Dept: 10 GENERAL							
Acct Class: PAYR PAYROLL		Dept. 10 OLIVEIVAL							
500007.01 Personal Time			2,041	0	0	746	995		
		PAYROLL EXPENSES	174,107	173,828	173,828	142,444	175,058	180,355	180,3
Acct Class: PROG PROGRAM 500144.00 Junior Golf Program			10,492	10,000	10,000	10,582	11,000	12,000	12,00
500150.00 Golf Lessons			0	0	0	0	0		
500710.00 Golf Outings			1,704	2,000	2,000	0	0		
Č		PROGRAM EXPENSES	12,196	12,000	12,000	10,582	11,000	12,000	12,00
Acct Class: PRSH PRO SHOP		I NOOLVIM EAF ENOLG							
500069.00 Pro Shop			2,072	4,400	4,400	3,629	4,838	4,400	4,40
		PRO SHOP	2,072	4,400	4,400	3,629	4,838	4,400	4,40
		GENERAL ADMINISTRATION	353,679	275,237	275,237	222,906	270,503	282,621	282,62



PARK SERVICES DEPARTMENT

The Park Services Department is made up of 9 full-time employees and 1 full time secretary. In the months of May through August the Park Services Department hires and additional 15 part time summer staff.

Duties and responsibilities for the department vary depending on the time of the year. During the months of March and April the pools are cleaned and pumps are serviced in preparation for the opening day in May. Other areas that are addressed within these months are the aeration, over seeding and fertilization of all ball fields, cleaning of all landscape beds, and preparation of the Districts annual flower planting. Mowing operations begin in April and end in November depending on weather conditions.

During the months of November through February the department maintains and repairs all equipment, repairs picnic tables, and identification signs. Snow removal becomes one of the major responsibilities during the winter. All sidewalks, parking lots, and walkways are cleared of snow and salted for the safe use by our patrons.

The Park Services Department stays current on all current recommendations of PDRMA and also attends various safety seminars. All playground equipment is routinely checked for safety and appearance.

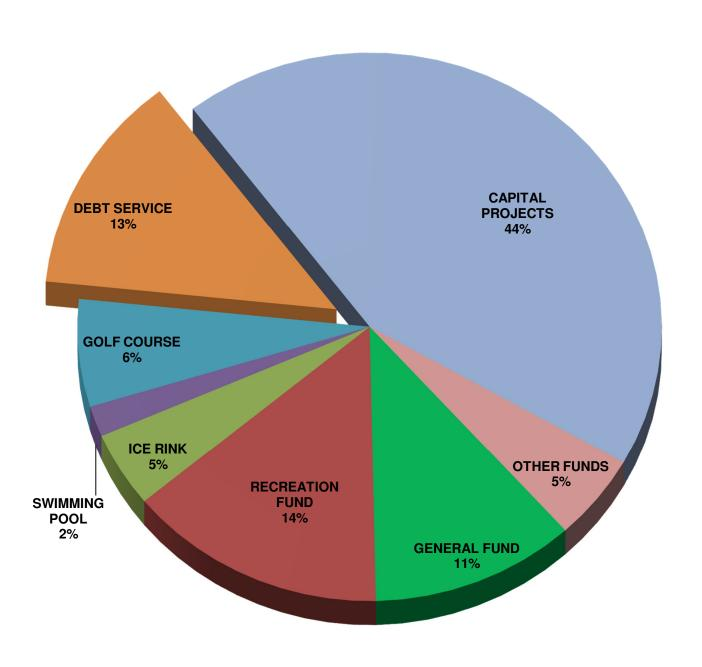
The Niles Park District fleet currently is at 20 vehicles ranging from automobiles, pick up trucks, vans, and dump trucks. The fleet is monitored and repaired by the equipment foreman who is responsible for the upkeep and daily maintenance of all vehicles.

		Prior Year	Original	Amended	nt Year Actual Thru	Estimated	(6)	(7)
Month: 10/31/2016	Dept: 40	Actual	Budget	Budget	October	Total	Requested	Recommended
	MAINTENANCE DEPARTMENT							
Acct Class: ADMI		•	•	•	•			
500009.00 Safety		0	0	0	0	0		
500020.00 Postage 500022.00 Dues and Memberships		725	1,000	1,000	725	967	1,000	1,000
500023.00 Travel Expense		0	2,500	2,500	2,487	2,487	2,500	2,500
500024.00 Conference Expense		0	750	750	499	665	750	750
500025.00 Seminar Expense		164	700	700	560	747	700	700
500026.00 Lodging Expense		0	0	0	0	0		
500027.00 Training		38	200	200	0	0	200	200
500028.00 Special Services		20,927	22,750	22,750	14,345	18,913	25,550	25,550
500029.00 Equipment		1,615	23,500	23,500	20,480	27,306	28,000	28,000
500030.00 Minor Equipment/Parts		0	200	200	147	196	200	200
500031.00 Office Expense		256	100	100	176	235	256	256
500036.00 Office Furniture		0	0	0	0	0		
500044.00 Reference Materials		0	100	100	0	0	100	100
500045.00 Uniforms & Clothing	ADMINICTRATION	1,913	2,300	2,300	1,576	2,055	2,500	2,500
Acct Class: INSU INSURANCE	ADMINISTRATION	25,638	54,100	54,100	40,995	53,571	61,756	01,700
500096.00 Vision Insurance		446	444	444	372	446	679	679
500097.00 Health Insurance		17,287	20,076	20,076	15,001	24,985	36,629	36,629
500098.00 Dental Insurance		1,234	1,368	1,368	873	1,796	2,536	2,536
500099.00 Life Insurance		84	84	84	70	84	185	185
	INSURANCE EXPENSE	19,051	21,972	21,972	16,316	27,311	40,029	40,029
Acct Class: MAIN MAINTENANCE		0.004	44,000	44.000	5 220	7.440	40.000	40.000
500049.00 Fuel (gas & diesel) Fund: 05 -		8,994	14,000	14,000	5,332	7,110	10,000	10,000
Expenditures								
Function:	Dept: 40							
	MAINTENANCE DEPARTMENT							
Acct Class: MAIN MAINTENANCE		0.455	0.000	0.000	574	005	0.000	0.000
500050.00 Automotive Vehicle 500051.00 Tires		2,155 865	2,000 1,000	2,000 1,000	574 0	305 0	2,000 1,000	2,000 1,000
500051.00 Titles 500052.00 Facility Cleaning		0	0	1,000	0	0	1,000	1,000
500053.00 Sanitation Service by		10,441	14,000	14,000	6,635	8,847	14,000	14,000
500054.00 Equipment Maintenance		16,979	13,500	13,500	13,286	17,715	10,500	10,500
500055.00 Materials/Supplies		29,733	70,000	70,000	60,609	80,579	70,000	70,000
500056.00 Land & Building		25,922	80,000	80,000	25,283	55,000	500,000	500,000
500057.00 Maint of Buildings		8,858	38,000	38,000	4,489	38,000	1,000	1,000
	MAINTENANCE EXPENSES	103,947	232,500	232,500	116,208	207,556	608,500	608,500
Acct Class: PAYR PAYROLL	EXPENSES							
500001.00 Regular Salaries		62,097	75,984	75,984	49,809	64,752	118,259	118,259
500002.00 Part time Salaries		104,211	110,056	110,056	81,405	100,466	122,600	122,600
500003.00 Overtime		13,746	14,000	14,000	11,363	14,090	14,000	14,000
500004.00 Vacation		7,888	0	0	4,641	5,019		
500005.00 Sick Pay		2,440	0	0	0	0		
500007.00 Holiday		2,647	0	0	3,236	4,315		
500007.01 Personal Time		1,135	0	0	851	1,135		
Acct Class: UTIL UTILITIES	PAYROLL EXPENSES	194,164	200,040	200.040	151,305	189,777	254,859	254,859
500058.00 Gas Services (Heating)		11,679	15,000	15,000	6,273	7,947	10,000	10,000
500059.00 Electric Service		33,845	40,000	40,000	19,088	26,173	35,000	35,000
500060.00 Water Service		10,305	8,000	8,000	8,201	10,308	10,823	10,823
500061.00 Telephone Service		3,034	3,000	3,000	2,687	3,634	3,815	3,815
	UTILITIES	58,863	66,000	66,000	36,249	48,062	59,638	59,638
	MAINTENANCE	401,663	574,612	574,612	361,073	526,277	1,024,782	1,024,782
Acct Class: MAIN MAINTENANCE	Dept: 55 FOOD							
500054.00 Equipment Maintenance		0	0	0	0	0		
	MAINTENANCE	0	0	0	0	0	0	- 0
	FOOD OPERATIONS	0	0	0	0	0	0	- 0
	Function:	755,342	849,849	849,849	583,979	796,780	1,307,403	1,307,403
	Total Expenditures	755,342	849,849	849,849	583,979	796,780	1,307,403	1,307,403

		Prior	Current Year				(6)	(7)	
Month: 10/31/2016		Year Actual	Original Budget	Amended Budget	Actual Thru October	Estimated Total	Requested	Recommended	
	GOLF COURSE FUND	33,427	-35,475	-35,475	128,428	-27,521	0	0	

DEBT SERVICE FUNDS EXPENSES

\$2,689,502



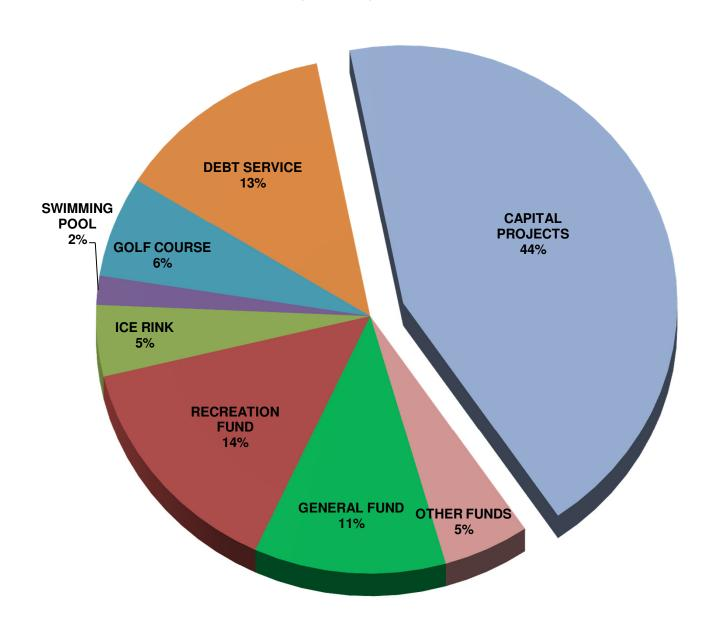


DEBT SERVICE FUND(10)

	2017	20	16	2015
	Budget	Budget	Projected	Actual
Revenues	\$2,065,690	\$1,950,000	\$1,957,244	\$2,044,610
Expenses	\$2,689,502	\$2,530,000	\$2,290,533	\$2,527,361
Revenues Less Expenses:	(\$623,812)	(\$580,000)	(\$333,289)	(\$482,751)
Transfers (to)/from other Funds:	\$623,812	\$580,000	\$333,289	\$511,000
Opening Fund Balance:	\$293,927	\$265,678	\$293,927	\$265,678
Ending Fund Balance:	\$293,927	\$265,678	\$293,927	\$293,927

			Prior	Current Year				(6)	(7)
Marsh. 10/21/2016			Year	Original	Amended	Actual Thru	Estimated		
Month: 10/31/2016	und: 10 - DEB	т	Actual	Budget	Budget	October	Total	Requested	Recommended
8	SERVICE FUND)							
	Revenues								
	Function:								
Acct Class: BOPR BOND		Dept: 00							
400045.00 Bond Proceeds			975,103	920,000	920,000	0	920,000	990,000	990,000
		BOND PROCEEDS	975,103	920,000	920,000	0	920,000	990,000	990,000
Acct Class: INT INTEREST									
400099.00 Interest Income			35	0	0	74	30		
		INTEREST INCOME	35	0	0	74	30	0	0
Acct Class: MISC 400010.00 Transfer from fund			0	0	0	0	0		
1000 Total Control Total Control		MISCELLANEOUS	0	0	0	- 0	0	0	
Acct Class: TAX PROPERTY &		INIOCEEE INECOO	· ·	· ·	Ů	· ·	v	v	v
400001.00 Property Taxes			1,069,472	1,030,000	1,030,000	1,041,239	1,037,214	1,075,690	1,075,690
Fund:	10 - Revenues								
	Function:								
		Dept: 00							
Acct Class: TRAN TRANSFER		PROPERTY &	1,069,472	1,030,000	1,030,000	1,041,239	1,037,214	1,075,690	1,075,690
400047.00 Transfer from other funds			511,000	580,000	580,000	0	333,289	623,812	623,812
		TRANSFER FROM	511,000	580,000	580,000	0	333,289	623,812	623,812
		Dept: 00	2,555,610	2,530,000	2,530,000	1,041,313	2,290,533	2,689,502	2,689,502
		Function:	2,555,610	2,530,000	2,530,000	1,041,313	2,290,533	2,689,502	2,689,502
		Total Revenues	2,555,610	2,530,000	2,530,000	1,041,313	2,290,533	2,689,502	2,689,502
	Expenditures								
	Function:	Dept: 00							
Acct Class: ADMI		Берг. оо							
500016.00 Debt Service			2,525,936	2,530,000	2,530,000	360,678	2,288,633	2,689,502	2,689,502
500028.00 Special Services			1,425	0	0	1,425	1,900		
		ADMINISTRATION	2,527,361	2,530,000	2,530,000	362,103	2,290,533	2,689,502	2,689,502
		Dept: 00	2,527,361	2,530,000	2,530,000	362,103	2,290,533	2,689,502	2,689,502
		Function:	2,527,361	2,530,000	2,530,000	362,103	2,290,533	2,689,502	2,689,502
		Total Expenditures	2,527,361	2,530,000	2,530,000	362,103	2,290,533	2,689,502	2,689,502
		DEBT SERVICE FUND	28,249	0	0	679,210	0	0	
		DEBT SERVICE FUND	20,249	U	U	0/9,210	U	0	U

CAPITAL PROJECTS FUNDS EXPENSES \$9,000,000





CAPITAL PROJECTS FUND(14)

	2017	20	16	2015
	Budget	Budget	Projected	Actual
Revenues	\$0	\$3,000,000	\$9,406,274	\$3,542,579
Expenses	\$9,000,000	\$1,000,000	\$662,742	\$1,094,782
Revenues Less Expenses:	(\$9,000,000)	\$2,000,000	\$8,743,532	\$2,447,797
Transfers (to)/from other Funds:	\$0	\$0	\$0	\$100,000
Opening Fund Balance:	\$11,687,793	(\$5,823)	\$2,944,261	\$396,464
		* * * * * * * * * *	A44 007 700	00 044 004
Ending Fund Balance:	\$2,687,793	\$1,994,177	\$11,687,793	\$2,944,261

	Prior		Curre	III I Cai		(0)	(7)
	Year	Original	Amended	Actual Thru	Estimated		
Month: 10/31/2016	Actual	Budget	Budget	October	Total	Requested	Recommended

Fund: 14 - CAPITAL PROJECTS FUND

Revenues

Function: Dept: 00 Acct Class: BOPR BOND 400045.00 Bond Proceeds 3,530,571 3,000,000 3,000,000 7,054,700 9,406,267 BOND PROCEEDS 3,530,571 3,000,000 3,000,000 7,054,700 9,406,267 0 Acct Class: INT INTEREST 400099.00 Interest Income 8 0 0 16 7 INTEREST INCOME 16 0 8 0 0 Acct Class: MISC 400003.00 Miscellaneous Revenue 0 12,000 0 0 0 400010.00 Transfer from fund 0 0 0 0 0 9,000,000 9,000,000 0 MISCELLANEOUS 12,000 9,000,000 9,000,000 0 0 0 Acct Class: TRAN TRANSFER 100,000 0 400047.00 Transfer from other funds 0 0 0 TRANSFER FROM 100,000 0 0 0 0 0 7,054,716 3,642,579 9,406,274 Dept: 00 3,000,000 3,000,000 9,000,000 9,000,000 3,642,579 3.000.000 3,000,000 7,054,716 9.406.274 9.000.000 9,000,000 Function: Total Revenues 3,642,579 3,000,000 3,000,000 7,054,716 9,406,274 9,000,000 9,000,000 **Expenditures** Dept: 00 Acct Class: ADMI 0 0 0 0 0 500028.00 Special Services 0 500029.00 Equipment 0 0 0 0 500037.00 Lease Payments 0 0 0 0 0 500067.00 Capital Improvements 1,094,782 1,000,000 1,000,000 647,698 662,742 9,000,000 9,000,000 9,000,000 1,094,782 ADMINISTRATION 1,000,000 1,000,000 647,698 662,742 9,000,000 Dept: 00 1,094,782 1,000,000 1,000,000 647,698 662,742 9,000,000 9,000,000 Function: 1,094,782 1,000,000 1,000,000 647,698 662,742 9,000,000 9,000,000

1,094,782

2,547,797

Total Expenditures

CAPITAL PROJECTS

1,000,000

2,000,000

1,000,000

2,000,000

662,742

8,743,532

647,698

6,407,018

9,000,000

0

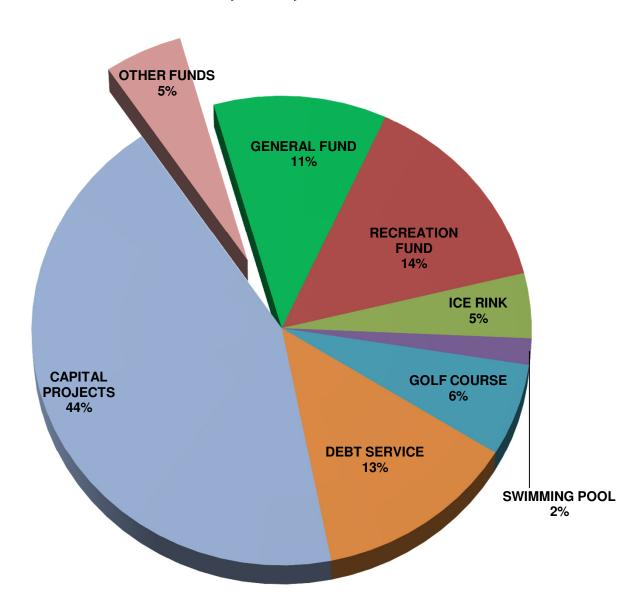
9,000,000

0

OTHER FUNDS

EXPENSES

\$1,057,433





IMRF FUND(06)

	2017	20	16	2015
_	Budget	Budget	Projected	Actual
Revenues	\$250,000	\$250,000	\$250,000	\$254,920
Expenses	\$250,000	\$250,000	\$240,000	\$247,255
Revenues Less Expenses:	\$0	\$0	\$10,000	\$7,665
Transfers (to)/from other Funds:	\$0	\$0	\$0	\$0
Opening Fund Balance:	\$108,926	\$84,666	\$98,926	\$91,261
Ending Fund Balance:	\$108,926	\$84,666	\$108,926	\$98,926

			Prior		Curre	(6)	(7)		
			Year	Original	Amended	Actual Thru	Estimated	107	Recommended
Month: 10/31/2016			Actual	Budget	Budget	October	Total	Requested	
	Fund: 06 - IMR	(F							
		•							
	FUND								
	Revenues								
	Fund: 06 -								
	Revenues Function:								
	Function:	Dept: 00							
Acct Class: INT INTEREST		D е рі. 00							
400099.00 Interest Income			0	0	0	0	0		
		INTEREST INCOME	0	0	0	0	0	0	0
Acct Class: TAX PROPERTY & 400001.00 Property Taxes			254,920	250,000	250,000	247,562	250,000	250,000	250,000
		PROPERTY &	254,920	250,000	250,000	247,562	250,000	250,000	250,000
		Dept: 00	254,920	250,000	250,000	247,562	250,000	250,000	250,000
		Function:	254,920	250,000	250,000	247,562	250,000	250,000	250,000
		Total Revenues	254,920	250,000	250,000	247,562	250,000	250,000	250,000
	Expenditures								
	Function:								
		Dept: 00							
Acct Class: ADMI 500010.00 IMRF Expense			247,255	250,000	250,000	183,201	240,000	250,000	250,000
500043.00 Transfer to other funds			0	0	0	0	0		
		ADMINISTRATION	247,255	250,000	250,000	183,201	240,000	250,000	250,000
		Dept: 00	247,255	250,000	250,000	183,201	240,000	250,000	250,000
		Function:	247,255	250,000	250,000	183,201	240,000	250,000	250,000
		Total Expenditures	247,255	250,000	250,000	183,201	240,000	250,000	250,000
		IMRF FUND	7,665	0	0	64,361	10,000	0	0



FICA FUND(07)

	2017	20	16	2015
	Budget	Budget	Projected	Actual
Revenues	\$250,000	\$250,000	\$250,000	\$255,664
Expenses	\$250,000	\$250,000	\$228,805	\$241,678
Revenues Less Expenses:	\$0	\$0	\$21,195	\$13,986
Transfers (to)/from other Funds:	\$0	\$0	\$0	\$0
Opening Fund Balance:	\$347,333	\$312,152	\$326,138	\$312,152
Ending Fund Balance:	\$347,333	\$312,152	\$347,333	\$326,138

			Prior		Curren	t Year		(6)	(7)
Month: 10/31/2016			Year Actual	Original Budget	Amended Budget	Actual Thru October	Estimated Total	Requested	Recommended
	und: 07 - FICA		Actual	Buuget	Buugei	October	TOTAL	Requested	Recommended
	FUND								
	Revenues								
	Function:								
Acct Class: INT INTEREST		Dept: 00							
400099.00 Interest Income			0	0	0	0	0		
		INTEREST INCOME	0	0	0	0	0	0	0
Acct Class: MISC									
400010.00 Transfer from fund			0	0	0	0	0		
		MISCELLANEOUS	0	0	0	0	0	0	0
Acct Class: TAX PROPERTY & 400001.00 Property Taxes			255,664	250,000	250,000	247,575	250,000	250,000	250,000
		PROPERTY &	255,664	250,000	250,000	247,575	250,000	250,000	250,000
		Dept: 00	255,664	250,000	250,000	247,575	250,000	250,000	250,000
		Function:	255,664	250,000	250,000	247,575	250,000	250,000	250,000
Func 	±: 07 -								
		Total Revenues	255,664	250,000	250,000	247,575	250,000	250,000	250,000
	Expenditures								
	Function:								
		Dept: 00							
Acct Class: ADMI 500011.00 FICA Expense			241,678	250,000	250,000	204,254	228,805	250,000	250,000
500043.00 Transfer to other funds			0	0	0	0	0	200,000	200,000
		ADMINISTRATION	241,678	250,000	250,000	204,254	228,805	250,000	250,000
		Dept: 00	241,678	250,000	250,000	204,254	228,805	250,000	250,000
		Function:	241,678	250,000	250,000	204,254	228,805	250,000	250,000
		Total Expenditures	241,678	250,000	250,000	204,254	228,805	250,000	250,000
		Total Experiations	271,010	250,000	200,000	207,234	220,000	200,000	250,000
		FICA FUND	13,986	0	0	43,321	21,195	0	0



GENERAL LIABILITY FUND(08)

	2017	20	16	2015
	Budget	Budget	Projected	Actual
Revenues:	\$170,000	\$175,000	\$170,000	\$173,920
Expenses:	\$170,000	\$165,000	\$162,000	\$170,386
Revenues Less Expenses:	\$0	\$10,000	\$8,000	\$3,534
Transfers (to)/from other Funds:	\$0	\$0	\$0	\$0
Opening Fund Balance:	\$560,249	\$545,861	\$552,249	\$548,715
Ending Fund Balance:	\$560,249	\$555,861	\$560,249	\$552,249

			Prior		Curren	t Year		(6)	(7)
Month: 10/31/2016			Year Actual	Original Budget	Amended	Actual Thru October	Estimated Total		
	und: 08 -		Actual	Buuget	Budget	October	TOTAL	Requested	Recommended
	ENERAL								
	IABILITY FUND								
	Revenues								
	Function:	Dept: 00							
Acct Class: INT INTEREST		Dept. 00							
400099.00 Interest Income			0	0	0	0	0		
		INTEREST INCOME	0	0	0	0	0	0	0
Acct Class: TAX PROPERTY & 400001.00 Property Taxes			173,920	175,000	175,000	168,342	170,000	175,000	170,000
		PROPERTY &	173,920	175,000	175,000	168,342	170,000	175,000	170,000
		Dept: 00	173,920	175,000	175,000	168,342	170,000	175,000	170,000
		Function:	173,920	175,000	175,000	168,342	170,000	175,000	170,000
		Total Revenues	173,920	175,000	175,000	168,342	170,000	175,000	170,000
	Expenditures								
	Function:								
Acct Class: ADMI		Dept: 00							
500012.00 Unemployment			21,609	25,000	25,000	21,206	25,000	25,000	25,000
500013.00 Liability/Workers Comp			148,777	140,000	140,000	136,946	137,000	140,000	145,000
500014.00 Risk/Loss Management			0	0	0	0	0		
500043.00 Transfer to other funds			0	0	0	0	0		
		ADMINISTRATION	170,386	165,000	165,000	158,152	162,000	165,000	170,000
		Dept: 00	170,386	165,000	165,000	158,152	162,000	165,000	170,000
		Function:	170,386	165,000	165,000	158,152	162,000	165,000	170,000
		Total Expenditures	170,386	165,000	165,000	158,152	162,000	165,000	170,000
		GENERAL LIABILITY	3,534	10,000	10,000	10,190	8,000	10,000	0



AUDIT FUND(09)

	2017	20	16	2015
	Budget	Budget	Projected	Actual
Revenues	\$25,000	\$25,000	\$25,000	\$25,509
Expenses	\$23,000	\$22,500	\$22,500	\$22,400
Revenues Less Expenses:	\$2,000	\$2,500	\$2,500	\$3,109
Transfers (to)/from other Funds:	(\$2,000)	\$0	(\$2,500)	(\$2,500)
Opening Fund Balance:	\$22,015	\$21,406	\$22,015	\$21,406
Ending Fund Balance:	\$22,015	\$23,906	\$22,015	\$22,015

			Prior		Curren			(6)	(7)
Month: 10/31/2016			Year Actual	Original Budget	Amended Budget	Actual Thru October	Estimated Total	Requested	Recommended
	und: 09 - AUDI	Т	Addudi	Dauger	Duaget	Colobei	10141	requesteu	Recommended
		ı							
	FUND								
	Revenues								
	Function:								
Acct Class: INT INTEREST		Dept: 00							
400099.00 Interest Income			0	0	0	0	0		
		INTEREST INCOME	0	0	0	0	0	0	0
Acct Class: TAX PROPERTY &									
400001.00 Property Taxes			25,509	25,000	25,000	24,771	25,000	25,000	25,000
		PROPERTY &	25,509	25,000	25,000	24,771	25,000	25,000	25,000
		Dept: 00	25,509	25,000	25,000	24,771	25,000	25,000	25,000
		Function:	25,509	25,000	25,000	24,771	25,000	25,000	25,000
		Total Revenues	25,509	25,000	25,000	24,771	25,000	25,000	25,000
	Expenditures								
	Function:								
A . (0) ABM		Dept: 00							
Acct Class: ADMI 500015.00 Annual Audit			22,400	22,500	22,500	22,500	22,500	23,000	23,000
500043.00 Transfer to other funds			2,500	0	0	0	2,500	2,000	2,000
		ADMINISTRATION	24,900	22,500	22,500	22,500	25,000	25,000	25,000
		Dept: 00	24,900	22,500	22,500	22,500	25,000	25,000	25,000
		Function:	24,900	22,500	22,500	22,500	25,000	25,000	25,000
		Total Expenditures	24,900	22,500	22,500	22,500	25,000	25,000	25,000
		AUDIT FUND	609	2,500	2,500	2,271	0	0	
			000	2,000	2,000	£,£1 1	U	· ·	U



PAVING AND LIGHTING FUND(11)

	2017	20	16	2015
	Budget	Budget	Projected	Actual
Revenues	\$50,000	\$50,000	\$50,000	\$243,195
Expenses	\$90,000	\$96,500	\$96,500	\$221,318
Revenues Less Expenses:	(\$40,000)	(\$46,500)	(\$46,500)	\$21,877
Transfers (to)/from other Funds:	\$0	\$0	\$0	\$0
Opening Fund Balance:	\$144,716	\$196,367	\$191,216	\$169,339
Ending Fund Balance:	\$104,716	\$149,867	\$144,716	\$191,216

			Prior		Currer	nt Year		(6)	(7)
Month: 10/31/2016			Year Actual	Original Budget	Amended Budget	Actual Thru October	Estimated Total	Requested	Recommended
	und: 11 - PAVII	VIC AND	Actual	Budget	Buuget	October	TOTAL	Requested	Recommended
		NG AND							
<u> </u>	IGHTING								
_	Revenues								
	Function:								
Acct Class: INT INTEREST		Dept: 00							
400099.00 Interest Income			0	0	0	0	0		
		INTEREST INCOME	0	0	0	0	0	0	
Acct Class: MISC			-	-	-	-	-	-	
400003.00 Miscellaneous Revenue			197,172	0	0	0	0		
400010.00 Transfer from fund			0	0	0	0	46,500	40,000	40,000
		MISCELLANEOUS	197,172	0	0	0	46,500	40,000	40,000
Acct Class: TAX PROPERTY &									
400001.00 Property Taxes			46,023	50,000	50,000	44,218	50,000	50,000	50,000
		PROPERTY &	46,023	50,000	50,000	44,218	50,000	50,000	50,000
		Dept: 00	243,195	50,000	50,000	44,218	96,500	90,000	90,000
		Function:	243,195	50,000	50,000	44,218	96,500	90,000	90,000
		Total Revenues	243,195	50,000	50,000	44,218	96,500	90,000	90,000
Funi	d: 11 -								
	Expenditures								
	Function:								
A I Olever ADMI		Dept: 00							
Acct Class: ADMI 500043.00 Transfer to other funds			0	0	0	0	0		
		ADMINISTRATION	0	0	0	0	0	0	0
Acct Class: MAIN MAINTENANCE									
500056.00 Land & Building			221,318	96,500	96,500	83,503	96,500	90,000	90,000
		MAINTENANCE	221,318	96,500	96,500	83,503	96,500	90,000	90,000
		Dept: 00	221,318	96,500	96,500	83,503	96,500	90,000	90,000
		Function:	221,318	96,500	96,500	83,503	96,500	90,000	90,000
		Total Expenditures	221,318	96,500	96,500	83,503	96,500	90,000	90,000
		PAVING AND LIGHTING	21,877	-46,500	-46,500	-39,285	0	0	0
			21,011	-10,000	-0,000	00,200	· ·	U	U



POLICE PROTECTION FUND(12)

	2017	20	16	2015
	Budget	Budget	Projected	Actual
Revenues	\$75,000	\$75,000	\$75,000	\$76,487
Expenses	\$84,433	\$75,000	\$62,921	\$63,022
Revenues Less Expenses:	(\$9,433)	\$0	\$12,079	\$13,465
Transfers (to)/from other Funds:	\$0	\$0	\$0	\$0
Opening Fund Balance:	\$189,389	\$174,189	\$177,310	\$163,845
Ending Fund Balance:	\$179,956	\$174,189	\$189,389	\$177,310

					C	mt Voor		(8)	-	(0)
			Prior Year	Original	Amended	nt Year Actual Thru	Estimated	(6)	(7)	(8)
Month: 10/31/2016		IOE	Actual	Budget	Budget	October	Total	Requested	Recommended	Adopted
	und: 12 - POL									
P	ROTECTION F	UND								
_	Revenues									
	Function:									
A Ol INT. INTEREST		Dept: 00								
Acct Class: INT INTEREST 400099.00 Interest Income			0	0	0	0	0			
		INTEREST INCOME	0	0	0	0	0	0	0	0
Acct Class: MISC										
400003.00 Miscellaneous Revenue			0	0	0	0	0			
400010.00 Transfer from fund			0	0	0	0	0	9,433	9,433	
		MISCELLANEOUS	0	0	0	0	0	9.433	9.433	0
Acct Class: TAX PROPERTY & 400001.00 Property Taxes			76,487	75,000	75,000	74,273	75,000	75,000	75,000	
		PROPERTY &	76.487	75.000	75.000	74.273	75.000	75.000	75.000	0
		Dept: 00	76,487	75,000	75,000	74,273	75,000	84,433	84,433	0
		Function:	76.487	75.000	75.000	74.273	75.000	84.433	84.433	0
		Total Revenues	76,487	75,000	75,000	74,273	75,000	84,433	84,433	0
	Expenditures									
	Function:									
A t Ol ADMI		Dept: 00								
Acct Class: ADMI 500008.00 Supplies			0	0	0	0	0			
500017.00 Park Patrol			0	75,000	75,000	0	0			
500029.00 Equipment			0	0	0	0	0	20,353	20,353	
500031.00 Office Expense			0	0	0	0	0			
500034.00 Monthly Expenses			0	0	0	0	0	1,080	1,080	
500043.00 Transfer to other funds			0	0	0	0	0			
Fund	: 12 - Expenditures									
	Function:									
Acct Class: ADMI		Dept: 00								
500045.00 Uniforms & Clothing			33	0	0	0	0			
		ADMINISTRATION	33	75,000	75,000	0	0	21,433	21,433	0
Acct Class: PAYR PAYROLL										
500002.00 Part time Salaries			62,989	0	0	50,026	62,921	63,000	63,000	
		PAYROLL EXPENSES	62,989	0	0	50,026	62,921	63,000	63,000	0
		Dept: 00	63.022	75.000	75.000	50.026	62.921	84.433	84.433	0
		Function:	63,022	75,000	75,000	50,026	62,921	84,433	84,433	0
		Total Expenditures	63.022	75.000	75.000	50.026	62.921	84.433	84.433	0
		POLICE PROTECTION	13.465	0	0	24.247	12.079	0	0	0
		I OLIGE PROTECTION	13,403	U	U	24.241	12.019	U	U	•



HANDICAPPED FUND(13)

	2017	20	16	2015
	Budget	Budget	Projected	Actual
Revenues	\$400,000	\$400,000	\$401,121	\$372,733
Expenses	\$190,000	\$189,000	\$196,788	\$197,090
Revenues Less Expenses:	\$210,000	\$211,000	\$204,333	\$175,643
Transfers (to)/from other Funds:	(\$210,000)	(\$211,000)	(\$204,333)	(\$160,000)
Opening Fund Balance:	\$476,601	\$490,587	\$476,601	\$460,958
Ending Fund Balance:	\$476,601	\$490,587	\$476,601	\$476,601

			Prior		Curren		(6)	(7)	
			Year	Original	Amended	Actual Thru	Estimated		
Month: 10/31/2016			Actual	Budget	Budget	October	Total	Requested	Recommended
FU	ind: 13 - HAND	ICAPPED							
FI	JND								
	Revenues								
	runcion.	Dept: 00							
Acct Class: INT INTEREST		.,							
00099.00 Interest Income			595	0	0	841	1,121		
		INTEREST INCOME	595	0	0	841	1,121	0	C
Acct Class: TAX PROPERTY & 00001.00 Property Taxes			372,138	400,000	400,000	353,756	400,000	400,000	400,000
		PROPERTY &	372,138	400,000	400,000	353,756	400,000	400,000	400,000
		Dept: 00	372,733	400,000	400,000	354,597	401,121	400,000	400,000
		Function:	372,733	400,000	400,000	354,597	401,121	400,000	400,000
		Total Revenues	372,733	400,000	400,000	354,597	401,121	400,000	400,000
	Expenditures								
	Function:								
		Dept: 00							
Acct Class: ADMI 600018.00 MNASR			196,084	189,000	189,000	148,302	196,788	190,000	190,000
00029.00 Equipment			1,006	0	0	0	0		
00043.00 Transfer to other funds			160,000	211,000	211,000	60,000	204,333	210,000	210,000
		ADMINISTRATION	357,090	400,000	400,000	208,302	401,121	400,000	400,000
		Dept: 00	357,090	400,000	400,000	208,302	401,121	400,000	400,000
		Function:	357,090	400,000	400,000	208,302	401,121	400,000	400,000
		Total Expenditures	357,090	400,000	400,000	208,302	401,121	400,000	400,000